



RESERVE BANK OF INDIA

Internal Debt Management Department Mumbai

April 01, 2020

Disclaimer

The contents of this primer are for general information and guidance purpose only. The Reserve Bank will not be liable for actions and/or decisions taken based on this Primer. Readers are advised to refer to the specific circulars issued by Reserve Bank of India from time to time. While every effort has been made to ensure that the information set out in this document is accurate, the Reserve Bank of India does not accept any liability for any action taken, or reliance placed on, any part, or all, of the information in this document or for any error in or omission from, this document.



PREFACE

The G-Secs market has witnessed significant changes during the past decade. Introduction of an electronic screen-based trading system, dematerialized holding, straight through processing, establishment of the Clearing Corporation of India Ltd. (CCIL) as the Central Counter Party (CCP) for guaranteed settlement, new instruments, and changes in the legal environment are some of the major aspects that have contributed to the rapid development of the G-Sec market.

Major participants in the G-Secs market historically have been large institutional investors. With the various measures for development, the market has also witnessed the entry of smaller entities such as co-operative banks, small pension, provident and other funds etc. These entities are mandated to invest in G-Secs through respective regulations. However, some of these new entrants have often found it difficult to understand and appreciate various aspects of the G-Secs market. The Reserve Bank of India has, therefore, taken several initiatives to bring awareness about the G-Secs market among small investors. These include workshops on the basic concepts relating to fixed income securities/ bonds like G-Secs, trading and investment practices, the related regulatory aspects and the guidelines.

This primer is yet another initiative of the Reserve Bank to disseminate information relating to the G-Secs market to the smaller institutional players as well as the public. An effort has been made in this primer to present a comprehensive account of the market and the various processes and operational aspects related to investing in G-Secs in an easy-to-understand, question-answer format. The primer also has, as annexes, a list of primary dealers (PDs), useful excel functions and glossary of important market terminology. I hope the investors, particularly the smaller institutional investors will find the primer useful in taking decisions on investment in G-Secs. Reserve Bank of India would welcome suggestions in making this primer more user-friendly.

Shri B.P. Kanungo Deputy Governor

Contents

SI. No	Question	Page No.
1	What is a bond; What is Government security?	5
2	Why should one invest in G-Secs?	11
3	How are the G-Secs issued?	13
4	What are the different types of auctions used for issue of	15
	securities? What is switch/conversion of Government Securities	
	through auction?	
5	What are Open Market Operations (OMOs)?	19
6	What is Liquidity Adjustment Facility (LAF) and whether Re-repo in	20
_	Government Securities Market allowed?	
7	How and in what form can G-Secs be held?	21
8	How does the trading in G-Secs take place and what regulations	22
•	are applicable to prevent abuse? Whether value free transfer of G-	
	Secs is allowed?	
9	Who are the major players in the G-Secs market?	25
10	What are the Do's and Don'ts prescribed by RBI for the Co-	25
10	operative banks dealing in G-Secs?	20
11	How are the dealing transactions recorded by the dealing desk?	27
12	What are the important considerations while undertaking security	27
12	transactions?	21
13	Why does the price of G-Sec change?	29
14	How does one get information about the price of a G-Sec?	29
15	How are the G-Secs transactions reported?	30
16	How do the G-Secs transactions settle?	31
17	What is shut period?	32
18	What is Delivery versus Payment (DvP) settlement?	32
19	What is the role of the Clearing Corporation of India Limited	32
	(CCIL)?	02
20	What is the 'When Issued' market and "Short Sale"?	33
21	What are the basic mathematical concepts one should know for	34
	calculations involved in bond prices and yields?	
22	How is the Price of a bond calculated? What is the total	36
	consideration amount of a trade and what is accrued interest?	
23	What is the relationship between yield and price of a bond?	37
24	How is the yield of a bond calculated?	37
25	What are the day count conventions used in calculating bond	39
	yields?	
26	How is the yield of a Treasury Bill calculated?	40
27	What is Duration?	40
28	What are the important guidelines for valuation of securities?	43
29	What are the risks involved in holding G-Secs? What are the	44
	techniques for mitigating such risks?	
30	What is money market?	46
31	What is the role of FIMMDA & FBIL?	49
32	What are the various websites that give information on G-Secs?	50
Annex 1	Specimen of a G-Sec	54
Annex 2	List of Primary Dealers	55
Annex 3	Sample of Auction Calendar	57
Annex 4	Sample of Auction Notification	58
Annex 5	Specimen of Deal slip	59
Annex 6	Important Excel functions for bond related calculations	60
Annex 7	Glossary of Important Terms and commonly used Market	64
	Terminology	

Government Securities Market in India - A Primer

1. What is a Bond?

1.1 A bond is a debt instrument in which an investor loans money to an entity (typically corporate or government) which borrows the funds for a defined period of time at a variable or fixed interest rate. Bonds are used by companies, municipalities, states and sovereign governments to raise money to finance a variety of projects and activities. Owners of bonds are debt holders, or creditors, of the issuer.

What is a Government Security (G-Sec)?

1.2 A Government Security (G-Sec) is a tradeable instrument issued by the Central Government or the State Governments. It acknowledges the Government's debt obligation. Such securities are short term (usually called treasury bills, with original maturities of less than one year) or long term (usually called Government bonds or dated securities with original maturity of one year or more). In India, the Central Government issues both, treasury bills and bonds or dated securities while the State Governments issue only bonds or dated securities, which are called the State Development Loans (SDLs). G-Secs carry practically no risk of default and, hence, are called risk-free gilt-edged instruments.

a. Treasury Bills (T-bills)

1.3 Treasury bills or T-bills, which are money market instruments, are short term debt instruments issued by the Government of India and are presently issued in three tenors, namely, 91 day, 182 day and 364 day. Treasury bills are zero coupon securities and pay no interest. Instead, they are issued at a discount and redeemed at the face value at maturity. For example, a 91 day Treasury bill of ₹100/- (face value) may be issued at say ₹ 98.20, that is, at a discount of say, ₹1.80 and would be redeemed at the face value of ₹100/-. The return to the investors is the difference between the maturity value or the face value (that is ₹100) and the issue price (for calculation of yield on Treasury Bills please see answer to question no. 26).

b. Cash Management Bills (CMBs)

1.4 In 2010, Government of India, in consultation with RBI introduced a new short-term instrument, known as Cash Management Bills (CMBs), to meet the temporary mismatches in the cash flow of the Government of India. The CMBs have the generic character of T-bills but are issued for maturities less than 91 days.

c. Dated G-Secs

1.5 Dated G-Secs are securities which carry a fixed or floating coupon (interest rate) which is paid on the face value, on half-yearly basis. Generally, the tenor of dated securities ranges from 5 years to 40 years.

The Public Debt Office (PDO) of the Reserve Bank of India acts as the registry / depository of G-Secs and deals with the issue, interest payment and repayment of principal at maturity. Most of the dated securities are fixed coupon securities.

The nomenclature of a typical dated fixed coupon G-Sec contains the following features - coupon, name of the issuer, maturity year. For example, - 7.17% GS 2028 would mean:

Coupon : 7.17% paid on face value

Name of Issuer : Government of India

Date of Issue : January 8, 2018

Maturity : January 8, 2028

Coupon Payment Dates : Half-yearly (July 08 and January 08) every year

Minimum Amount of issue/ sale : ₹10,000

In case, there are two securities with the same coupon and are maturing in the same year, then one of the securities will have the month attached as suffix in the nomenclature. eg. 6.05% GS 2019 FEB, would mean that G-Sec having coupon 6.05% that mature in February 2019 along with the other similar security having the same coupon. In this case, there is another paper viz. 6.05%GS2019 which bears same coupon rate and is also maturing in 2019 but in the month of June. Each security is assigned a unique number called ISIN (International Security Identification Number) at the time of issuance itself to avoid any misunderstanding among the traders.

If the coupon payment date falls on a Sunday or any other holiday, the coupon payment is made on the next working day. However, if the maturity date falls on a Sunday or a holiday, the redemption proceeds are paid on the previous working day.

1.6 Instruments:

i) Fixed Rate Bonds – These are bonds on which the coupon rate is fixed for the entire life (i.e. till maturity) of the bond. Most Government bonds in India are issued as fixed rate bonds.

For example – 8.24%GS2018 was issued on April 22, 2008 for a tenor of 10 years maturing on April 22, 2018. Coupon on this security will be paid half-

- yearly at 4.12% (half yearly payment being half of the annual coupon of 8.24%) of the face value on October 22 and April 22 of each year.
- ii) Floating Rate Bonds (FRB) FRBs are securities which do not have a fixed coupon rate. Instead it has a variable coupon rate which is re-set at pre-announced intervals (say, every six months or one year). FRBs were first issued in September 1995 in India. For example, a FRB was issued on November 07, 2016 for a tenor of 8 years, thus maturing on November 07, 2024. The variable coupon rate for payment of interest on this FRB 2024 was decided to be the average rate rounded off up to two decimal places, of the implicit yields at the cut-off prices of the last three auctions of 182 day T- Bills, held before the date of notification. The coupon rate for payment of interest on subsequent semi-annual periods was announced to be the average rate (rounded off up to two decimal places) of the implicit yields at the cut-off prices of the last three auctions of 182 day T-Bills held up to the commencement of the respective semi-annual coupon periods.
- iii) The Floating Rate Bond can also carry the coupon, which will have a base rate plus a fixed spread, to be decided by way of auction mechanism. The spread will be fixed throughout the tenure of the bond. For example, FRB 2031 (auctioned on May 4, 2018) carry the coupon with base rate equivalent to Weighted Average Yield (WAY) of last 3 auctions (from the rate fixing day) of 182 Day T-Bills plus a fixed spread decided by way of auction. *Zero Coupon Bonds* Zero coupon bonds are bonds with no coupon payments. However, like T- Bills, they are issued at a discount and redeemed at face value. The Government of India had issued such securities in 1996. It has not issued zero coupon bonds after that.
- iv) Capital Indexed Bonds These are bonds, the principal of which is linked to an accepted index of inflation with a view to protecting the Principal amount of the investors from inflation. A 5 year Capital Indexed Bond, was first issued in December 1997 which matured in 2002.
- Principal amounts are protected against inflation. The inflation index used in IIBs may be Whole Sale Price Index (WPI) or Consumer Price Index (CPI). Globally, IIBs were first issued in 1981 in UK. In India, Government of India through RBI issued IIBs (linked to WPI) in June 2013. Since then, they were issued on monthly basis (on last Tuesday of each month) till December 2013. Based on the success of these IIBs, Government of India in consultation with RBI issued the IIBs (CPI based) exclusively for the retail customers in

December 2013. Further details on IIBs are available on RBI website under FAQs.

- vi) Bonds with Call/ Put Options Bonds can also be issued with features of optionality wherein the **issuer** can have the option to buy-back (call option) or the **investor** can have the option to sell the bond (put option) to the issuer during the currency of the bond. It may be noted that such bond may have put only or call only or both options. The first G-Sec with both call and put option viz. 6.72% GS 2012 was issued on July 18, 2002 for a maturity of 10 years maturing on July 18, 2012. The optionality on the bond could be exercised after completion of five years tenure from the date of issuance on any coupon date falling thereafter. The Government has the right to buy-back the bond (call option) at par value (equal to the face value) while the investor had the right to sell the bond (put option) to the Government at par value on any of the half-yearly coupon dates starting from July 18, 2007.
- Vii) Special Securities Under the market borrowing program, the Government of India also issues, from time to time, special securities to entities like Oil Marketing Companies, Fertilizer Companies, the Food Corporation of India, etc. (popularly called oil bonds, fertiliser bonds and food bonds respectively) as compensation to these companies in lieu of cash subsidies These securities are usually long dated securities and carry a marginally higher coupon over the yield of the dated securities of comparable maturity. These securities are, however, not eligible as SLR securities but are eligible as collateral for market repo transactions. The beneficiary entities may divest these securities in the secondary market to banks, insurance companies / Primary Dealers, etc., for raising funds.

Government of India has also issued Bank Recapitalisation Bonds to specific Public Sector Banks in 2018. These securities are named as Special Gol security and are non-transferable and are not eligible investment in pursuance of any statutory provisions or directions applicable to investing banks. These securities can be held under HTM portfolio without any limit.

viii) STRIPS – Separate Trading of Registered Interest and Principal of Securities. STRIPS are the securities created by way of separating the cash flows
associated with a regular G-Sec i.e. each semi-annual coupon payment and
the final principal payment to be received from the issuer, into separate
securities. They are essentially Zero Coupon Bonds (ZCBs). However, they are
created out of existing securities only and unlike other securities, are not issued
through auctions. Stripped securities represent future cash flows (periodic

interest and principal repayment) of an underlying coupon bearing bond. Being G-Secs, STRIPS are eligible for SLR. All fixed coupon securities issued by Government of India, irrespective of the year of maturity, are eligible for Stripping/Reconstitution, provided that the securities are reckoned as eligible investment for the purpose of Statutory Liquidity Ratio (SLR) and the securities are transferable. The detailed guidelines of stripping/reconstitution of securities available in **RBI** government is notification IDMD.GBD.2783/08.08.016/2018-19 dated May 3, 2018. For example, when ₹100 of the 8.60% GS 2028 is stripped, each cash flow of coupon (₹ 4.30 each half year) will become a coupon STRIP and the principal payment (₹100 at maturity) will become a principal STRIP. These cash flows are traded separately as independent securities in the secondary market. STRIPS in G-Secs ensure availability of sovereign zero coupon bonds, which facilitate the development of a market determined zero coupon yield curve (ZCYC). STRIPS also provide institutional investors with an additional instrument for their asset liability management (ALM). Further, as STRIPS have zero reinvestment risk, being zero coupon bonds, they can be attractive to retail/non-institutional investors. Market participants, having an SGL account with RBI can place requests directly in e-kuber for stripping/reconstitution of eligible securities (not special securities). Requests for stripping/reconstitution by Gilt Account Holders (GAH) shall be placed with the respective Custodian maintaining the CSGL account, who in turn, will place the requests on behalf of its constituents in e-kuber.

ix) Sovereign Gold Bond (SGB): SGBs are unique instruments, prices of which are linked to commodity price viz Gold. SGBs are also budgeted in lieu of market borrowing. The calendar of issuance is published indicating tranche description, date of subscription and date of issuance. The Bonds shall be denominated in units of one gram of gold and multiples thereof. Minimum investment in the Bonds shall be one gram with a maximum limit of subscription per fiscal year of 4 kg for individuals, 4 kg for Hindu Undivided Family (HUF) and 20 kg for trusts and similar entities notified by the Government from time to time, provided that (a) in case of joint holding, the above limits shall be applicable to the first applicant only; (b) annual ceiling will include bonds subscribed under different tranches during initial issuance by Government and those purchased from the secondary market; and (c) the ceiling on investment will not include the holdings as collateral by banks and other Financial Institutions. The Bonds shall be repayable on the expiration of

eight years from the date of issue of the Bonds. Pre-mature redemption of the Bond is permitted after fifth year of the date of issue of the Bonds and such repayments shall be made on the next interest payment date. The bonds under SGB Scheme may be held by a person resident in India, being an individual, in his capacity as an individual, or on behalf of minor child, or jointly with any other individual. The bonds may also be held by a Trust, HUFs, Charitable Institution and University. Nominal Value of the bonds shall be fixed in Indian Rupees on the basis of simple average of closing price of gold of 999 purity published by the India Bullion and Jewelers Association Limited for the last three business days of the week preceding the subscription period. The issue price of the Gold Bonds will be ₹ 50 per gram less than the nominal value to those investors applying online and the payment against the application is made through digital mode. The Bonds shall bear interest at the rate of 2.50 percent (fixed rate) per annum on the nominal value. Interest shall be paid in half-yearly rests and the last interest shall be payable on maturity along with the principal. The redemption price shall be fixed in Indian Rupees and the redemption price shall be based on simple average of closing price of gold of 999 purity of previous 3 business days from the date of repayment, published by the India Bullion and Jewelers Association Limited. SGBs acquired by the banks through the process of invoking lien/hypothecation/pledge alone shall be counted towards Statutory Liquidity Ratio. The above subscription limits, interest rate discount etc. are as per the current scheme and are liable to change going forward.

7.75% Savings (Taxable) Bonds, 2018: Government of India has decided to issue 7.75% Savings (Taxable) Bonds, 2018 with effect from January 10, 2018 in terms of Gol notification F.No.4(28) - W&M/2017 dated January 03, 2018 and RBI issued notification vide IDMD.CDD.No.1671/13.01.299/2017-18 dated January 3, 2018. These bonds may be held by (i) an individual, not being a Non-Resident Indian-in his or her individual capacity, or in individual capacity on joint basis, or in individual capacity on any one or survivor basis, or on behalf of a minor as father/mother/legal guardian and (ii) a Hindu Undivided Family. There is no maximum limit for investment in these bonds. Interest on these Bonds will be taxable under the Income Tax Act, 1961 as applicable according to the relevant tax status of the Bond holders. These Bonds will be exempt from wealth-tax under the Wealth Tax Act, 1957. These Bonds will be issued at par for a minimum amount of ₹ 1,000 (face value) and in multiples thereof. RBI vide its notification IDMD.CDD No.21/13.01.299/2018-19 dated

<u>July 2, 2018</u> has issued Master Directions on Relief/Savings Bonds providing details on appointment/delisting of brokers, payment and rates of brokerage for saving bonds and nomination facility etc.

d. State Development Loans (SDLs)

1.7 State Governments also raise loans from the market which are called SDLs. SDLs are dated securities issued through normal auction similar to the auctions conducted for dated securities issued by the Central Government (please see question 3). Interest is serviced at half-yearly intervals and the principal is repaid on the maturity date. Like dated securities issued by the Central Government, SDLs issued by the State Governments also qualify for SLR. They are also eligible as collaterals for borrowing through market repo as well as borrowing by eligible entities from the RBI under the Liquidity Adjustment Facility (LAF) and special repo conducted under market repo by CCIL. State Governments have also issued special securities under "Ujjwal Discom Assurance Yojna (UDAY) Scheme for Operational and Financial Turnaround of Power Distribution Companies (DISCOMs)" notified by Ministry of Power vide Office Memorandum (No 06/02/2015-NEF/FRP) dated November 20, 2015.

2. Why should one invest in G-Secs?

- 2.1 Holding of cash in excess of the day-to-day needs (idle funds) does not give any return. Investment in gold has attendant problems in regard to appraising its purity, valuation, warehousing and safe custody, etc. In comparison, investing in G-Secs has the following advantages:
- Besides providing a return in the form of coupons (interest), G-Secs offer the maximum safety as they carry the Sovereign's commitment for payment of interest and repayment of principal.
- They can be held in book entry, i.e., dematerialized/ scripless form, thus, obviating the need for safekeeping. They can also be held in physical form.
- G-Secs are available in a wide range of maturities from 91 days to as long as 40 years to suit the duration of varied liability structure of various institutions.
- G-Secs can be sold easily in the secondary market to meet cash requirements.
- G-Secs can also be used as collateral to borrow funds in the repo market.
- Securities such as State Development Loans (SDLs) and Special Securities (Oil bonds, UDAY bonds etc) provide attractive yields.
- The settlement system for trading in G-Secs, which is based on Delivery versus Payment (DvP), is a very simple, safe and efficient system of settlement. The DvP mechanism ensures transfer of securities by the seller of securities simultaneously

with transfer of funds from the buyer of the securities, thereby mitigating the settlement risk.

- G-Sec prices are readily available due to a liquid and active secondary market and a transparent price dissemination mechanism.
- Besides banks, insurance companies and other large investors, smaller investors like Co-operative banks, Regional Rural Banks, Provident Funds are also required to statutory hold G-Secs as indicated below:

A. Primary (Urban) Co-operative Banks (UCBs)

2.2 Section 24 (2A) of the Banking Regulation Act 1949, (as applicable to co-operative societies) provides that every primary (urban) cooperative bank shall maintain liquid assets, the value of which shall not be less than such percentage as may be specified by Reserve Bank in the Official Gazette from time to time and not exceeding 40% of its DTL in India as on the last Friday of the second preceding fortnight (in addition to the minimum cash reserve ratio (CRR) requirement). Such liquid assets shall be in the form of cash, gold or unencumbered investment in approved securities. This is referred to as the Statutory Liquidity Ratio (SLR) requirement. It may be noted that balances kept with State Co-operative Banks / District Central Co-operative Banks as also term deposits with public sector banks are now not eligible for being reckoned for SLR purpose w.e.f April 1, 2015.

B. Rural Co-operative Banks

2.3 As per Section 24 of the Banking Regulation Act 1949, the State Co-operative Banks (SCBs) and the District Central Co-operative Banks (DCCBs) are required to maintain assets as part of the SLR requirement in cash, gold or unencumbered investment in approved securities the value of which shall not, at the close of business on any day, be less than such per cent, as prescribed by RBI, of its total net demand and time liabilities. DCCBs are allowed to meet their SLR requirement by maintaining cash balances with their respective State Co-operative Bank.

C. Regional Rural Banks (RRBs)

2.4 Since April 2002, all the RRBs are required to maintain their entire Statutory Liquidity Ratio (SLR) holdings in Government and other approved securities.

D. Provident funds and other entities

2.5 The non- Government provident funds, superannuation funds and gratuity funds are required by the Central Government, effective from January 24, 2005, to invest 40% of their incremental accretions in Central and State G-Secs, and/or units of gilt funds regulated by the Securities and Exchange Board of India (SEBI) and any other negotiable security fully and unconditionally guaranteed by the Central/State Governments. The

exposure of a trust to any individual gilt fund, however, should not exceed five per cent of its total portfolio at any point of time. The investment guidelines for non- Government PFs have been recently revised in terms of which minimum 45% and up to 50% of investments are permitted in a basket of instruments consisting of (a) G-Secs, (b) Other securities (not in excess of 10% of total portfolio) the principal whereof and interest whereon is fully and unconditionally guaranteed by the Central Government or any State Government SDLs and (c) units of mutual funds set up as dedicated funds for investment in G-Secs (not more than 5% of the total portfolio at any point of time and fresh investments made in them shall not exceed 5% of the fresh accretions in the year), effective from April 2015.

3. How are the G-Secs issued?

3.1 G-Secs are issued through auctions conducted by RBI. Auctions are conducted on the electronic platform called the E-Kuber, the Core Banking Solution (CBS) platform of RBI. Commercial banks, scheduled UCBs, Primary Dealers (a list of Primary Dealers with their contact details is given in Annex 2), insurance companies and provident funds, who maintain funds account (current account) and securities accounts (Subsidiary General Ledger (SGL) account) with RBI, are members of this electronic platform. All members of E-Kuber can place their bids in the auction through this electronic platform. The results of the auction are published by RBI at stipulated time (For Treasury bills at 1:30 PM and for Gol dated securities at 2:00 PM or at half hourly intervals thereafter in case of delay). All non-E-Kuber members including non-scheduled UCBs can participate in the primary auction through scheduled commercial banks or PDs (called as Primary Members-PMs). For this purpose, the UCBs need to open a securities account with a bank / PD - such an account is called a Gilt Account. A Gilt Account is a dematerialized account maintained with a scheduled commercial bank or PD. The proprietary transactions in G-Secs undertaken by PMs are settled through SGL account maintained by them with RBI at PDO. The transactions in G-Secs undertaken by Gilt Account Holders (GAHs) through their PMs are settled through Constituent Subsidiary General Ledger (CSGL) account maintained by PMs with RBI at PDO for its constituent (e.g., a non-scheduled UCB).

3.2 The RBI, in consultation with the Government of India, issues an indicative half-yearly auction calendar which contains information about the amount of borrowing, the range of the tenor of securities and the period during which auctions will be held. A Notification and a Press Communique giving exact particulars of the securities, viz., name, amount, type of issue and procedure of auction are issued by the Government of India about a week prior to the actual date of auction. RBI places the notification and a Press Release on its website (www.rbi.org.in) and also issues advertisements in leading English and Hindi

newspapers. Auction for dated securities is conducted on Friday for settlement on T+1 basis (i.e. securities are issued on next working day i.e. Monday). The investors are thus given adequate time to plan for the purchase of G-Secs through such auctions. A specimen of a dated security in physical form is given at Annex 1. The details of all the outstanding dated securities issued by the Government of India are available on the RBI website at http://www.rbi.org.in/Scripts/financialmarketswatch.aspx. A sample of the auction calendar and the auction notification are given in Annex 3 and 4, respectively.

3.3 The Reserve Bank of India conducts auctions usually every Wednesday to issue T-bills of 91day, 182 day and 364 day tenors. Settlement for the T-bills auctioned is made on T+1 day i.e. on the working day following the trade day. The Reserve Bank releases a quarterly calendar of T-bill issuances for the upcoming quarter in the last week of the preceding quarter. e.g. calendar for April-June period is notified in the last week of March. The Reserve Bank of India announces the issue details of T-bills through a press release on its website every week.

3.4 Like T-bills, Cash Management Bills (CMBs) are also issued at a discount and redeemed at face value on maturity. The tenor, notified amount and date of issue of the CMBs depend upon the temporary cash requirement of the Government. The tenors of CMBs is generally less than 91 days. The announcement of their auction is made by Reserve Bank of India through a Press Release on its website. The non-competitive bidding scheme (referred to in paragraph number 4.3 and 4.4 under question No. 4) has not been extended to CMBs. However, these instruments are tradable and qualify for ready forward facility. Investment in CMBs is also reckoned as an eligible investment in G-Secs by banks for SLR purpose under Section 24 of the Banking Regulation Act, 1949. First set of CMB was issued on May 12, 2010.

3.5 Floatation of State Government Loans (State Development Loans)

In terms of Sec. 21A (1) (b) of the Reserve Bank of India Act, 1934, the RBI may, by agreement with any State Government undertake the management of the public debt of that State. Accordingly, the RBI has entered into agreements with 29 State Governments and one Union Territory (UT of Puducherry) for management of their public debt. Under Article 293(3) of the Constitution of India (Under section 48A of Union territories Act, in case of Union Territory), a State Government has to obtain the permission of the Central Government for any borrowing as long as there is any outstanding loan that the State Government may have from the Centre.

Market borrowings are raised by the RBI on behalf of the State Governments to the extent of the allocations under the Market Borrowing Program as approved by the Ministry of Finance in consultation with the Planning Commission.

RBI, in consultation with State Governments announces, the indicative quantum of borrowing on a quarterly basis. All State Governments have issued General notifications which specify the terms and conditions for issue of SDL. Before every auction, respective state governments issue specific notifications indicating details of the securities being issued in the particular auction. RBI places a press release on its website and also issues advertisements in leading English and vernacular newspapers of the respective states.

Currently, SDL auctions are held generally on Tuesdays every week. As in case of Central Government securities, auction is held on the E-Kuber Platform. 10% of the notified amount is reserved for the retail investors under the non-competitive bidding.

4. What are the different types of auctions used for issue of securities? What is switch/conversion of Government Securities through auction?

Prior to introduction of auctions as the method of issuance, the interest rates were administratively fixed by the Government. With the introduction of auctions, the rate of interest (coupon rate) gets fixed through a market-based price discovery process.

- 4.1 An auction may either be yield based or price based.
 - i. Yield Based Auction: A yield-based auction is generally conducted when a new G-Sec is issued. Investors bid in yield terms up to two decimal places (e.g., 8.19%, 8.20%, etc.). Bids are arranged in ascending order and the cut-off yield is arrived at the yield corresponding to the notified amount of the auction. The cut-off yield is then fixed as the coupon rate for the security. Successful bidders are those who have bid at or below the cut-off yield. Bids which are higher than the cut-off yield are rejected. An illustrative example of the yield-based auction is given below:

Yield based auction of a new security

- Maturity Date: January 11, 2026
- Coupon: It is determined in the auction (8.22% as shown in the illustration below)
- Auction date: January 08, 2016
- Auction settlement date/Issue date: January 11, 2016*
- Notified Amount: ₹1000 crore
- * January 9 and 10 being holidays (Saturday and Sunday), settlement is done on January 11, 2016 (T+1 settlement).

Details of bids received in the increasing order of bid yields				
Bid No.	Bid Yield	Amount of bid (₹ Cr)	Cumulative amount (₹Cr)	Price* with coupon as 8.22%
1	8.19%	300	300	100.19
2	8.20%	200	500	100.14
3	8.20%	250	750	100.13
4	8.21%	150	900	100.09
5	8.22%	100	1000	100
6	8.22%	100	1100	100
7	8.23%	150	1250	99.93
8	8.24%	100	1350	99.87

The issuer would get the notified amount by accepting bids up to bid at sl. no. 5. Since the bid number 6 also is at the same yield, bid numbers 5 and 6 would get allotment on pro-rata basis so that the notified amount is not exceeded. In the above case each of bidder at sl. no. 5 and 6 would get ₹ 50 crore. Bid numbers 7 and 8 are rejected as the yields are higher than the cut-off yield.

*Price corresponding to the yield is determined as per the relationship given under YTM calculation in question 24.

ii. Price Based Auction: A price based auction is conducted when Government of India re-issues securities which have already been issued earlier. Bidders quote in terms of price per ₹100 of face value of the security (e.g., ₹102.00, ₹101.00, ₹100.00, ₹ 99.00, etc., per ₹100/-). Bids are arranged in descending order of price offered and the successful bidders are those who have bid at or above the cut-off price. Bids which are below the cut-off price are rejected. An illustrative example of price based auction is given below:

Price based auction of an existing security 8.22% GS 2026

- Maturity Date: January 11, 2026
- Coupon: 8.22%
- Auction date: January 08, 2016
- Auction settlement date: January 11, 2016*
- Notified Amount: ₹1000 crore
- * January 9 and 10 being holidays (Saturday and Sunday), settlement is done on January 11, 2016 under T+1 cycle.

Details of bids received in the decreasing order of bid price				
		Amount of bid	Implicit	
Bid no.	Price of bid	(₹ Cr)	yield	Cumulative amount (₹Cr)
1	100.19	300	8.19%	300
2	100.14	200	8.20%	500
3	100.13	250	8.20%	750
4	100.09	150	8.21%	900
5	100	100	8.22%	1000
6	100	100	8.22%	1100
7	99.93	150	8.23%	1250
8	99.87	100	8.24%	1350

The issuer would get the notified amount by accepting bids up to 5. Since the bid number 6 also is at the same price, bid numbers 5 and 6 would get allotment in proportion so that the notified amount is not exceeded. In the above case each of bidders at sl. no. 5 and 6 would get securities worth ₹ 50 crore. Bid numbers 7 and 8 are rejected as the price quoted is less than the cut-off price.

4.2 Depending upon the method of allocation to successful bidders, auction may be conducted on **Uniform Price** basis or **Multiple Price** basis. In a Uniform Price auction, all the successful bidders are required to pay for the allotted quantity of securities at the same rate, i.e., at the auction cut-off rate, irrespective of the rate quoted by them. On the other hand, in a Multiple Price auction, the successful bidders are required to pay for the allotted quantity of securities at the respective price / yield at which they have bid. In the example under (ii) above, if the auction was Uniform Price based, all bidders would get allotment at the cut-off price, i.e., ₹100.00. On the other hand, if the auction was Multiple Price based, each bidder would get the allotment at the price he/ she has bid, i.e., bidder 1 at ₹100.19, bidder 2 at ₹100.14 and so on.

4.3 An investor, depending upon his eligibility, may bid in an auction under either of the following categories:

Competitive Bidding: In a competitive bidding, an investor bids at a specific price / yield and is allotted securities if the price / yield quoted is within the cut-off price / yield. Competitive bids are made by well-informed institutional investors such as banks, financial institutions, PDs, mutual funds, and insurance companies. The minimum bid amount is ₹10,000 and in multiples of ₹10,000 in dated securities and minimum ₹ 10,000 in case of T-Bills and in multiples of ₹ 10,000 thereafter. Multiple bidding is also allowed, i.e., an investor may put in multiple bids at various prices/ yield levels.

Non-Competitive Bidding (NCB):

With a view to encouraging wider participation and retail holding of Government securities, retail investors are allowed participation on "non-competitive" basis in select auctions of

dated Government of India (GoI) securities and Treasury Bills. Participation on a non-competitive basis in the auctions will be open to a retail investor who (a) does not maintain current account (CA) or Subsidiary General Ledger (SGL) account with the Reserve Bank of India; and (b) submits the bid indirectly through an Aggregator/Facilitator permitted under the scheme. Retail investor, for the purpose of scheme of NCB, is any person, including individuals, firms, companies, corporate bodies, institutions, provident funds, trusts, and any other entity as may be prescribed by RBI. Regional Rural Banks (RRBs) and Cooperative Banks shall be covered under this Scheme only in the auctions of dated securities in view of their statutory obligations and shall be eligible to submit their non-competitive bids directly. State Governments, eligible provident funds in India, the Nepal Rashtra Bank, Royal Monetary Authority of Bhutan and any Person or Institution, specified by the Bank, with the approval of Government, shall be covered under this scheme only in the auctions of Treasury Bills without any restriction on the maximum amount of bid for these entities and their bids will be outside the notified amount. Under the Scheme, an investor can make only a single bid in an auction.

Allocation of non-competitive bids from retail investors except as specified above will be restricted to a maximum of five percent of the aggregate nominal amount of the issue within the notified amount as specified by the Government of India, or any other percentage determined by Reserve Bank of India. The minimum amount for bidding will be ₹ 10,000 (face value) and thereafter in multiples in ₹ 10,000 as hitherto. In the auctions of Gol dated securities, the retail investors can make a single bid for an amount not more than Rupees Two crore (face value) per security per auction.

In addition to scheduled banks and primary dealers, specified stock exchanges are also permitted to act as aggregators/facilitators. These stock exchanges submit a single consolidated non-competitive bid in the auction process and will have to put in place necessary processes to transfer the securities so allotted in the primary auction to their members/clients.

Allotment under the non-competitive segment will be at the weighted average rate of yield/price that will emerge in the auction on the basis of the competitive bidding. The Aggregator/Facilitator can recover up to six paise per ₹100 brokerage/commission/service charges for rendering this service to their clients. Such costs may be built into the sale price or recovered separately from the clients. It may be noted that no other costs, such as funding costs, should be built into the price or recovered from the client. In case the aggregate amount of bid is more than the reserved amount (5% of notified amount), pro rata allotment would be made. In case of partial allotments, it will be the responsibility of the Aggregator/Facilitator to appropriately allocate

securities to their clients in a transparent manner. In case the aggregate amount of bids is less than the reserved amount, the shortfall will be taken to competitive portion.

The updated Scheme for Non-Competitive Bidding Facility in the auctions of Government Securities and Treasury Bills is issued by RBI vide <a href="https://example.com/local-non-competitive-bidding-non-competitive-bidding-b

4.4 NCB scheme has been introduced in SDLs from August 2009. The aggregate amount reserved for the purpose in the case of SDLs is 10% of the notified amount (e.g. ₹100 Crore for a notified amount of ₹1000 Crore) subject to a maximum limit of 1% of notified amount for a single bid per stock. The bidding and allotment procedure is similar to that of G-Secs.

Conversion (Switch) of Government of India Securities through auction

RBI has from April 22, 2019 started conducting the auction for conversion of Government of India securities on third Monday of every month. Bidding in the auction implies that the market participants agree to sell the source security/ies to the Government of India (GoI) and simultaneously agree to buy the destination security from the GoI at their respective quoted prices. The source securities along with notified amount and corresponding destination securities are provided in the press release issued before the auction. The market participants are required to place their bids in e-kuber giving the amount of the source security and the price of the source and destination security expressed up to two decimal places. The price of the source security quoted must be equal to the FBIL closing price of the source security as on the previous working day.

5. What are Open Market Operations (OMOs)?

OMOs are the market operations conducted by the RBI by way of sale/ purchase of G-Secs to/ from the market with an objective to adjust the rupee liquidity conditions in the market on a durable basis. When the RBI feels that there is excess liquidity in the market, it resorts to sale of securities thereby sucking out the rupee liquidity. Similarly, when the liquidity conditions are tight, RBI may buy securities from the market, thereby releasing liquidity into the market.

5 (b) What is meant by repurchase (buyback) of G-Secs?

Repurchase (buyback) of G-Secs is a process whereby the Government of India and State Governments buy back their existing securities, by redeeming them prematurely, from the holders. The objectives of buyback can be reduction of cost (by buying back high coupon securities), reduction in the number of outstanding securities and improving liquidity in the

G-Secs market (by buying back illiquid securities) and infusion of liquidity in the system. The repurchase by the Government of India is also undertaken for effective cash management by utilising the surplus cash balances. For e.g. Repurchase of four securities (7.49 GS 2017 worth ₹ 1385 cr, 8.07 GS 2017 worth ₹ 50 cr, 7.99 GS 2017 worth ₹ 1401.417 cr and 7.46 GS 2017 worth ₹ 125 cr) was done through reverse auction on March 17, 2017. State Governments can also buy-back their high coupon (high cost debt) bearing securities to reduce their interest outflows in the times when interest rates show a falling trend. States can also retire their high cost debt pre-maturely in order to fulfill some of the conditions put by international lenders like Asian Development Bank, World Bank etc. to grant them low cost loans. For e.g. Repurchase of seven securities of Government of Maharashtra was done through reverse auction on March 29, 2017. DBR.No.BP.BC.46/21.04.141/2018-19 dated June 10, 2019 notified that apart from transactions that are already exempted from inclusion in the 5 per cent cap, it has been decided that repurchase of State Development Loans (SDLs) by the concerned state government shall also be exempted. Governments make provisions in their budget for buying back of existing securities. Buyback can be done through an auction process (generally if amount is large) or through the secondary market route, i.e. NDS-OM (if amount is not large).

6. What is Liquidity Adjustment Facility (LAF) and whether Re-repo in Government Securities Market is allowed?

LAF is a facility extended by RBI to the scheduled commercial banks (excluding RRBs) and PDs to avail of liquidity in case of requirement or park excess funds with RBI in case of excess liquidity on an overnight basis against the collateral of G-Secs including SDLs. Basically, LAF enables liquidity management on a day to day basis. The operations of LAF are conducted by way of repurchase agreements (repos and reverse repos - please refer to paragraph numbers 30.4 to 30.8 under question no. 30 for more details) with RBI being the counter-party to all the transactions. The interest rate in LAF is fixed by RBI from time to time. LAF is an important tool of monetary policy and liquidity management. The substitution of collateral (security) by the market participants during the tenor of the term repo is allowed from April 17, 2017 subject to various conditions and guidelines prescribed by RBI from time to time. The accounting norms to be followed by market participants for repo/reverse repo transactions under LAF and MSF (Marginal Standing Facility) of RBI are aligned with the accounting guidelines prescribed for market repo transactions. In order to distinguish repo/reverse repo transactions with RBI from market repo transactions, a parallel set of accounts similar to those maintained for market repo transactions but prefixed with 'RBI' may be maintained. Further market value of collateral securities

(instead of face value) will be reckoned for calculating haircut and securities acquired by banks under reverse repo with RBI will be bestowed SLR status.

RBI vide its notification <u>FMRD.DIRD.01/14.03.038/2018-19 dated July 24, 2018</u> has issued Repurchase Transactions (Repo) (Reserve Bank) Directions, 2018 applicable to all the persons eligible to participate or transact business in market repurchase transactions (repos).

Scheduled commercial banks, Primary Dealers along with Mutual Funds and Insurance Companies (subject to the approval of the regulators concerned) maintaining Subsidiary General Ledger account with RBI are permitted to re-repo the government securities, including SDLs and Treasury Bills, acquired under reverse repo, subject to various conditions and guidelines prescribed by RBI time to time.

7. How and in what form can G-Secs be held?

7.1 The Public Debt Office (PDO) of RBI, acts as the registry and central depository for G-Secs. They may be held by investors either as physical stock or in dematerialized (demat/electronic) form. From May 20, 2002, it is mandatory for all the RBI regulated entities to hold and transact in G-Secs only in dematerialized (SGL) form.

- a. Physical form: G-Secs may be held in the form of stock certificates. A stock certificate is registered in the books of PDO. Ownership in stock certificates cannot be transferred by way of endorsement and delivery. They are transferred by executing a transfer form as the ownership and transfer details are recorded in the books of PDO. The transfer of a stock certificate is final and valid only when the same is registered in the books of PDO.
- b. Demat form: Holding G-Secs in the electronic or scripless form is the safest and the most convenient alternative as it eliminates the problems relating to their custody, viz., loss of security. Besides, transfers and servicing of securities in electronic form is hassle free. The holders can maintain their securities in dematerialsed form in either of the two ways:
 - i. SGL Account: Reserve Bank of India offers SGL Account facility to select entities who can hold their securities in SGL accounts maintained with the Public Debt Offices of the RBI. Only financially strong entities viz. Banks, PDs, select UCBs and NBFCs which meet RBI guidelines (please see RBI circular <u>IDMD.DOD.No.</u> 13/10.25.66/2011-12 dt Nov 18, 2011) are allowed to maintain SGL with RBI.

- ii. Gilt Account: As the eligibility to open and maintain an SGL account with the RBI is restricted, an investor has the option of opening a Gilt Account with a bank or a PD which is eligible to open a CSGL account with the RBI. Under this arrangement, the bank or the PD, as a custodian of the Gilt Account holders, would maintain the holdings of its constituents in a CSGL account (which is also known as SGL II account) with the RBI. The servicing of securities held in the Gilt Accounts is done electronically, facilitating hassle free trading and maintenance of the securities. Receipt of maturity proceeds and periodic interest is also faster as the proceeds are credited to the current account of the custodian bank / PD with the RBI and the custodian (CSGL account holder) immediately passes on the credit to the Gilt Account Holders (GAH).
- 7.2 Investors also have the option of holding G-Secs in a dematerialized account with a depository (NSDL / CDSL, etc.). This facilitates trading of G-Secs on the stock exchanges.

8. How does the trading in G-Secs take place and what regulations are applicable to prevent abuse? Whether value free transfer of G-Secs is allowed?

8.1 There is an active secondary market in G-Secs. The securities can be bought / sold in the secondary market either through (i) Negotiated Dealing System-Order Matching (NDS-OM) (anonymous online trading) or through (ii) Over the Counter (OTC) and reported on NDS-OM or (iii) NDS-OM-Web (para 8.5) and (iv) Stock exchanges (para 8.6)

i. NDS-OM

In August 2005, RBI introduced an anonymous screen-based order matching module called NDS-OM. This is an order driven electronic system, where the participants can trade anonymously by placing their orders on the system or accepting the orders already placed by other participants. Anonymity ensures a level playing field for various categories of participants. NDS-OM is operated by the CCIL on behalf of the RBI (Please see answer to the question no.19 about CCIL). Direct access to the NDS-OM system is currently available only to select financial institutions like Commercial Banks, Primary Dealers, well managed and financially sound UCBs and NBFCs, etc. Other participants can access this system through their custodians i.e. with whom they maintain Gilt Accounts. The custodians place the orders on behalf of their customers. The advantages of NDS-OM are price transparency and better price discovery.

8.2 Gilt Account holders have been given indirect access to the reporting module of NDS-OM through custodian institutions. 8.3 Access to NDS-OM by the retail segment, comprising of individual investors having demat account with depositories viz. NSDL and/or CDSL, desirous of participating in the G-Sec market is facilitated by allowing them to use their demat accounts for their transactions and holdings in G-Sec. This access would be facilitated through any of the existing NDS-OM primary members, who also act as Depository Participants for NSDL and/or CDSL. The scheme seeks to facilitate efficient access to retail individual investor to the same G-Sec market being used by the large institutional investor in a seamless manner.

ii. Over the Counter (OTC)/ Telephone Market

8.4 In the G-Sec market, a participant, who wants to buy or sell a G-Sec, may contact a bank / PD/financial institution either directly or through a broker registered with SEBI and negotiate price and quantity of security. Such negotiations are usually done on telephone and a deal may be struck if both counterparties agree on the amount and rate. In the case of a buyer, like an UCB wishing to buy a security, the bank's dealer (who is authorized by the bank to undertake transactions in G-Secs) may get in touch with other market participants over telephone and obtain quotes. Should a deal be struck, the bank should record the details of the trade in a deal slip (specimen given at Annex 5). The dealer must exercise due diligence with regard to the price quoted by verifying with available sources (See question number 14 for information on ascertaining the price of G-Secs). All trades undertaken in OTC market are reported on the Reported segment of NDS-OM within 15 minutes, the details of which are given under the question number 15.

iii. NDS-OM-Web

8.5 RBI has launched NDS-OM-Web on June 29, 2012 for facilitating direct participation of gilt account holders (GAH) on NDS-OM through their primary members (PM) (as risk controller only and not having any role in pricing of trade). The GAH have access to the same order book of NDS-OM as the PM. GAH are in a better position to control their orders (place/modify/cancel/hold/release) and have access to real time live quotes in the market. Since notifications of orders executed as well as various queries are available online to the GAH, they are better placed to manage their positions. Web based interface that leverages on the gilt accounts already maintained with the custodian Banks/PDs provides an operationally efficient system to retail participants. NDS OM Web is provided at no additional cost to its users. PMs, however, may recover the actual charges paid by them to CCIL for settlement of trades or any other charges like transaction cost, annual maintenance charges (AMC) etc. It has been made obligatory for the Primary Members to offer the NDS-OM-Web module to their constituent GAHs (excluding individual) for online trading in G-sec in the secondary market. Constituents not desirous of availing this facility

may do so by opting out in writing. On the other hand, individual GAHs desirous of the NDS-OM-Web facility may be provided the web access only on specific request.

iv. Stock Exchanges

8.6 As advised by SEBI, the stock exchanges (like NSE, BSE, MCX) have been asked to create dedicated debt segment in their trading platforms. In compliance to this, stock exchanges have launched debt trading (G-Secs as also corporate bonds) segment which generally cater to the needs of retail investors. The process involved in trading of G-Secs in Demat form in stock exchanges is as follows:

- a. The Gilt Account Holder (GAH), say XYZ provident fund, approaches his custodian bank, (say ABC), to convert its holding held by custodian bank in their CSGL account (to the extent he wishes to trade, say ₹ 10,000), into Demat form.
- b. ABC reduces the GAH's security balance by ₹ 10,000 and advises the depository of stock exchange (NSDL/CSDL) to increase XYZ's Demat account by ₹ 10,000. ABC also advises to PDO, Mumbai to reduce its CSGL balance by ₹ 10,000 and increase the CSGL balance of NSDL/CSDL by ₹ 10,000.
- c. NSDL/CSDL increases the Demat balance of XYZ by ₹ 10,000.
- d. XYZ can now trade in G-Sec on stock exchange.

v. Regulations applicable to prevent abuse

8.7 RBI vide <u>FMRD.FMSD.11/11.01.012/2018-19 dated March 15, 2019</u> issued directions to prevent abuse in markets regulated by RBI. The directions are applicable to all persons dealing in securities, money market instruments, foreign exchange instruments, derivatives or other instruments of like nature as specified from time to time.

vi. Guidelines for Value free transfer (VFT) of Government Securities

8.8 VFT of the government securities shall mean transfer of securities from one SGL/CSGL to another SGL/CSGL account, without consideration. Such transfers could be on account of posting of margins, inter-depository transfers of government securities arising from trades in exchanges between demat account holders of different depositories, gift/inheritance and change of custodians etc. VFT would also be required in the case of distribution of securities to the beneficiary demat/gilt accounts on allotment after participation in the non-competitive segment of the primary auction.

RBI vide notification <u>IDMD.CDD.No.1241/11.02.001/2018-19</u> dated November 16, 2018 issued separate guidelines for VFT to enable more efficient operations in the Government securities market. Value Free Transfers between SGL/CSGL accounts not covered by these guidelines will require specific approval of the Reserve Bank. The guidelines prescribes list of permitted transactions for VFT and application for permission for VFT for any other purpose may be submitted to Public Debt Office, Mumbai Regional Office, RBI, Fort, Mumbai

9. Who are the major players in the G-Secs market?

Major players in the G-Secs market include commercial banks and PDs besides institutional investors like insurance companies. PDs play an important role as market makers in G-Secs market. A market maker provides firm two way quotes in the market i.e. both buy and sell executable quotes for the concerned securities. Other participants include co-operative banks, regional rural banks, mutual funds, provident and pension funds. Foreign Portfolio Investors (FPIs) are allowed to participate in the G-Secs market within the quantitative limits prescribed from time to time. Corporates also buy/ sell the G-Secs to manage their overall portfolio.

10. What are the Do's and Don'ts prescribed by RBI for the Co-operative banks dealing in G-Secs?

While undertaking transactions in securities, UCBs should adhere to the instructions issued by the RBI. The guidelines on transactions in G-Secs by the UCBs have been codified in the master circular DCBR. BPD (PCB).MC.No. 4/16.20.000/2015-16 dated July 1, 2015 which is updated from time to time. This circular can also be accessed from the RBI website under the Notifications – Master circulars section. The important guidelines to be kept in view by the UCBs relate to formulation of an investment policy duly approved by their Board of Directors, defining objectives of the policy, authorities and procedures to put through deals, dealings through brokers, preparing panel of brokers and review thereof at annual intervals, and adherence to the prudential ceilings fixed for transacting through each of the brokers, etc.

The important Do's & Don'ts are summarized in the **Box I** below.

BOX I

Do's & Don'ts for Dealing in G-Secs

Do's

- Segregate dealing and back-office functions. Officials deciding about purchase and sale transactions should be separate from those responsible for settlement and accounting.
- Monitor all transactions to see that delivery takes place on settlement day. The funds account and investment account should be reconciled on the same day before close of business
- Keep a proper record of the SGL forms received/issued to facilitate counter-checking by their internal control systems/RBI inspectors/other auditors.
- Seek a Scheduled Commercial Bank (SCB), a PD or a Financial Institution (FI) as counterparty for transactions.
- Give preference for direct deals with counter parties.
- Insist on Delivery versus Payment for all transactions.
- Take advantage of the NCB facility for acquiring G-Secs in the primary auctions conducted by the RBI.
- Restrict the role of the broker only to that of bringing the two parties to the deal together, if a deal is put through with the help of broker.
- Have a list of approved brokers. Utilize only brokers registered with NSE or BSE or OTCEI for acting as intermediary.
- Place a limit of 5% of total transactions (both purchases and sales) entered into by a
 bank during a year as the aggregate upper contract limit for each of the approved
 brokers. A disproportionate part of the business should not be transacted with or
 through one or a few brokers.
- Maintain and transact in G-Secs only in dematerialized form in SGL Account or Gilt Account maintained with the CSGL Account holder.
- Open and maintain Gilt account or dematerialized account
- Open a funds account for securities transactions with the same Scheduled Commercial bank or the State Cooperative bank with whom the Gilt Account is maintained.
- Ensure availability of clear funds in the designated funds accounts for purchases and sufficient securities in the Gilt Account for sales before putting through the transactions.
- Observe prudential limits and abide by restrictions for investment in permitted non-SLR securities (Prudential limit: shall not exceed 10% of the total deposits of bank as on

March 31 of the preceding financial year) (Instruments: (i) "A" or equivalent and higher rated CPs, debentures and bonds, (ii) units of debt mutual funds and money market mutual funds, (iii) shares of market infrastructure companies eg. CCIL, NPCI, SWIFT).

• The Board of Directors to peruse all investment transactions at least once a month

Don'ts

- Do not undertake any purchase/sale transactions with broking firms or other intermediaries on principal to principal basis.
- Do not use brokers in the settlement process at all, i.e., both funds settlement and delivery of securities should be done with the counter-parties directly.
- Do not give power of attorney or any other authorisation under any circumstances to brokers/intermediaries to deal on your behalf in the money and securities markets.
- Do not undertake G-Secs transaction in the physical form with any broker.
- Do not routinely make investments in non-SLR securities (e.g., corporate bonds, etc) issued by companies or bodies.

11. How are the dealing transactions recorded by the dealing desk?

11.1 For every transaction entered into by the trading desk, a deal slip should be generated which should contain data relating to nature of the deal, name of the counter-party, whether it is a direct deal or through a broker (if it is through a broker, name of the broker), details of security, amount, price, contract date and time and settlement date. The deal slips should be serially numbered and verified separately to ensure that each deal slip has been properly accounted for. Once the deal is concluded, the deal slip should be immediately passed on to the back office (it should be separate and distinct from the front office) for recording and processing. For each deal, there must be a system of issue of confirmation to the counter-party. The timely receipt of requisite written confirmation from the counterparty, which must include all essential details of the contract, should be monitored by the back office. The need for counterparty confirmation of deals matched on NDS-OM will not arise, as NDS-OM is an anonymous automated order matching system. In case of trades finalized in the OTC market and reported on NDS-OM reported segment, both the buying and selling counter parties report the trade particulars separately on the reporting platform which should match for the trade to be settled.

11.2 Once a deal has been concluded through a broker, there should not be any substitution of the counterparty by the broker. Similarly, the security sold / purchased in a deal should not be substituted by another security under any circumstances.

11.3 On the basis of vouchers passed by the back office (which should be done after verification of actual contract notes received from the broker / counter party and confirmation of the deal by the counter party), the books of account should be independently prepared.

12. What are the important considerations while undertaking security transactions? The following steps should be followed in purchase of a security:

- i) Which security to invest in Typically this involves deciding on the maturity and coupon. Maturity is important because this determines the extent of risk an investor like an UCB is exposed to - normally higher the maturity, higher the interest rate risk or market risk. If the investment is largely to meet statutory requirements, it may be advisable to avoid taking undue market risk and buy securities with shorter maturity. Within the shorter maturity range (say 5-10 years), it would be safer to buy securities which are liquid, that is, securities which trade in relatively larger volumes in the market. The information about such securities can be obtained from the website of the CCIL (http://www.ccilindia.com/OMMWCG.aspx), which gives real-time secondary market trade data on NDS-OM. Pricing is more transparent in liquid securities, thereby reducing the chances of being misled/misinformed. The coupon rate of the security is equally important for the investor as it affects the total return from the security. In order to determine which security to buy, the investor must look at the Yield to Maturity (YTM) of a security (please refer to Box III under para 24.4 for a detailed discussion on YTM). Thus, once the maturity and yield (YTM) is decided, the UCB may select a security by looking at the price/yield information of securities traded on NDS-OM or by negotiating with bank or PD or broker.
- ii) Where and Whom to buy from- In terms of transparent pricing, the NDS-OM is the safest because it is a live and anonymous platform where the trades are disseminated as they are struck and where counterparties to the trades are not revealed. In case, the trades are conducted on the telephone market, it would be safe to trade directly with a bank or a PD. In case one uses a broker, care must be exercised to ensure that the broker is registered on NSE or BSE or OTC Exchange of India. Normally, the active debt market brokers may not be interested in deal sizes which are smaller than the market lot (usually ₹ 5 cr). So it is better to deal directly with bank / PD or on NDS-OM, which also has a screen for odd-lots (i.e. less than ₹ 5 cr). Wherever a broker is used, the settlement should not happen through the broker. Trades should not be directly executed with any counterparties

other than a bank, PD or a financial institution, to minimize the risk of getting adverse prices.

iii) How to ensure correct pricing – Since investors like UCBs have very small requirements, they may get a quote/price, which is worse than the price for standard market lots. To be sure of prices, only liquid securities may be chosen for purchase. A safer alternative for investors with small requirements is to buy under the primary auctions conducted by RBI through the non-competitive route. Since there are bond auctions almost every week, purchases can be considered to coincide with the auctions. Please see question 14 for details on ascertaining the prices of the G-Secs.

13. Why does the price of G-Sec change?

The price of a G-Sec, like other financial instruments, keeps fluctuating in the secondary market. The price is determined by demand and supply of the securities. Specifically, the prices of G-Secs are influenced by the level and changes in interest rates in the economy and other macro-economic factors, such as, expected rate of inflation, liquidity in the market, etc. Developments in other markets like money, foreign exchange, credit, commodity and capital markets also affect the price of the G-Secs. Further, developments in international bond markets, specifically the US Treasuries affect prices of G-Secs in India. Policy actions by RBI (e.g., announcements regarding changes in policy interest rates like Repo Rate, Cash Reserve Ratio, Open Market Operations, etc.) also affect the prices of G-Secs.

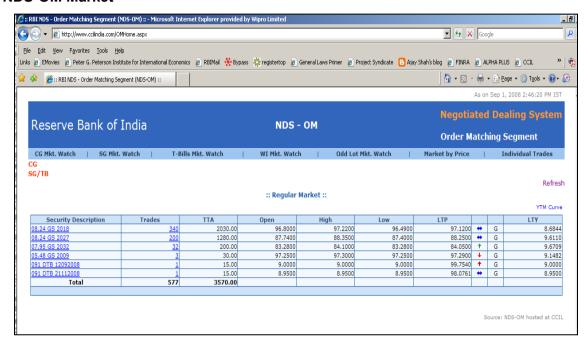
14. How does one get information about the price of a G-Sec?

14.1 The return on a security is a combination of two elements (i) coupon income – that is, interest earned on the security and (ii) the gain / loss on the security due to price changes and reinvestment gains or losses.

14.2 Price information is vital to any investor intending to either buy or sell G-Secs. Information on traded prices of securities is available on the RBI website http://www.rbi.org.in under the path Home → Financial Markets → Financial Markets Watch → Order Matching Segment of Negotiated Dealing System. This will show a screen containing the details of the latest trades undertaken in the market along with the prices. Additionally, trade information can also be seen on CCIL website http://www.ccilindia.com/OMHome.aspx. On this page, the list of securities and the summary of trades is displayed. The total traded amount (TTA) on that day is shown

against each security. Typically, liquid securities are those with the largest amount of TTA. Pricing in these securities is efficient and hence UCBs can choose these securities for their transactions. Since the prices are available on the screen they can invest in these securities at the current prices through their custodians. Participants can thus get near real-time information on traded prices and take informed decisions while buying / selling G-Secs. The screenshots of the above webpage are given below:

NDS-OM Market



The website of the Financial Benchmarks India Private Limited (FBIL), (<u>www.fbil.org.in</u>) is also a right source of price information, especially on securities that are not traded frequently.

15. How are the G-Secs transactions reported?

15.1 Transactions undertaken between market participants in the OTC / telephone market are expected to be reported on the NDS-OM platform within 15 minutes after the deal is put through over telephone. All OTC trades are required to be mandatorily reported on the NDS-OM reported segment for settlement. Reporting on NDS-OM is a two stage process wherein both the seller and buyer of the security have to report their leg of the trade. System validates all the parameters like reporting time, price, security etc. and when all the criterias of both the reporting parties match, the deals get matched and trade details are sent by NDS-OM system to CCIL for settlement.

15.2 Reporting on behalf of entities maintaining gilt accounts with the custodians is done by the respective custodians in the same manner as they do in case of their own trades i.e., proprietary trades. The securities leg of these trades settles in the CSGL account of the custodian. Funds leg settle in the current account of the PM with RBI.

15.3 In the case of NDS-OM, participants place orders (amount and price) in the desired security on the system. Participants can modify / cancel their orders. Order could be a 'bid' (for purchase) or 'offer' (for sale) or a two way quote (both buy and sell) of securities. The system, in turn, will match the orders based on price and time priority. That is, it matches bids and offers of the same prices with time priority. It may be noted that bid and offer of the same entity do not match i.e. only inter-entity orders are matched by NDS-OM and not intra-entity. The NDS-OM system has separate screen for trading of the Central Government papers, State Government securities (SDLs) and Treasury bills (including Cash Management Bills). In addition, there is a screen for odd lot trading also essentially for facilitating trading by small participants in smaller lots of less than ₹ 5 crore. The minimum amount that can be traded in odd lot is ₹ 10,000 in dated securities, T-Bills and CMBs. The NDS-OM platform is an anonymous platform wherein the participants will not know the counterparty to the trade. Once an order is matched, the deal ticket gets generated automatically and the trade details flow to the CCIL. Due to anonymity offered by the system, the pricing is not influenced by the participants' size and standing.

16. How do the G-Sec transactions settle?

Primary Market

16.1 Once the allotment process in the primary auction is finalized, the successful participants are advised of the consideration amounts that they need to pay to the Government on settlement day. The settlement cycle for auctions of all kind of G-Secs i.e. dated securities, T-Bills, CMBs or SDLs, is T+1, i.e. funds and securities are settled on next working day from the conclusion of the trade. On the settlement date, the fund accounts of the participants are debited by their respective consideration amounts and their securities accounts (SGL accounts) are credited with the amount of securities allotted to them.

Secondary Market

16.2 The transactions relating to G-Secs are settled through the member's securities / current accounts maintained with the RBI. The securities and funds are settled on a net basis i.e. Delivery versus Payment System-III (DvP-III). CCIL guarantees settlement of trades on the settlement date by becoming a central counter-party (CCP) to every trade through the process of novation, i.e., it becomes seller to the buyer and buyer to the seller. 16.3 All outright secondary market transactions in G-Secs are settled on a T+1 basis. However, in case of repo transactions in G-Secs, the market participants have the choice

of settling the first leg on either T+0 basis or T+1 basis as per their requirement. RBI vide <u>FMRD.DIRD.05/14.03.007/2017-18 dated November 16, 2017</u> had permitted FPIs to settle OTC secondary market transactions in Government Securities either on T+1 or on T+2 basis and in such cases, It may be ensured that all trades are reported on the trade date itself.

17. What is shut period?

'Shut period' means the period for which the securities cannot be traded. During the period under shut, no trading of the security which is under shut is allowed. The main purpose of having a shut period is to facilitate finalizing of the payment of maturity redemption proceeds and to avoid any change in ownership of securities during this process. Currently, the shut period for the securities held in SGL accounts is one day.

18. What is Delivery versus Payment (DvP) Settlement?

Delivery versus Payment (DvP) is the mode of settlement of securities wherein the transfer of securities and funds happen simultaneously. This ensures that unless the funds are paid, the securities are not delivered and vice versa. DvP settlement eliminates the settlement risk in transactions. There are three types of DvP settlements, viz., DvP I, II and III which are explained below:

 $i.\ DvP\ I$ – The securities and funds legs of the transactions are settled on a gross basis, that is, the settlements occur transaction by transaction without netting the payables and receivables of the participant.

ii. DvP II – In this method, the securities are settled on gross basis whereas the funds are settled on a net basis, that is, the funds payable and receivable of all transactions of a party are netted to arrive at the final payable or receivable position which is settled.

iii. DvP III – In this method, both the securities and the funds legs are settled on a net basis and only the final net position of all transactions undertaken by a participant is settled.

Liquidity requirement in a gross mode is higher than that of a net mode since the payables and receivables are set off against each other in the net mode.

19. What is the role of the Clearing Corporation of India Limited (CCIL)?

The CCIL is the clearing agency for G-Secs. It acts as a Central Counter Party (CCP) for all transactions in G-Secs by interposing itself between two counterparties. In effect, during settlement, the CCP becomes the seller to the buyer and buyer to the seller of the actual transaction. All outright trades undertaken in the OTC market and on the NDS-OM platform are cleared through the CCIL. Once CCIL receives the trade information, it works out participant-wise net obligations on both the securities and the funds leg. The payable / receivable position of the constituents (gilt account holders) is reflected against their

respective custodians. CCIL forwards the settlement file containing net position of participants to the RBI where settlement takes place by simultaneous transfer of funds and securities under the 'Delivery versus Payment' system. CCIL also guarantees settlement of all trades in G-Secs. That means, during the settlement process, if any participant fails to provide funds/ securities, CCIL will make the same available from its own means. For this purpose, CCIL collects margins from all participants and maintains 'Settlement Guarantee Fund'.

20. What is the 'When Issued' market and "Short Sale"?

"When, as and if issued" (commonly known as 'When Issued') security refers to a security that has been authorized for issuance but not yet actually issued. When Issued trading takes place between the time a Government Security is announced for issuance and the time it is actually issued. All 'When Issued' transactions are on an 'if' basis, to be settled if and when the actual security is issued. RBI vide its notification FMRD.DIRD.03/14.03.007/2018-19 dated July 24, 2018 has issued When Issued Transactions (Reserve Bank) Directions, 2018 applicable to 'When Issued' transactions in Central Government securities.

Both new and reissued Government securities issued by the Central Government are eligible for 'When Issued' transactions. Eligibility of an issue for 'When Issued' trades would be indicated in the respective specific auction notification. Participants eligible to undertake both net long and short position in 'When Issued' market are (a) All entities which are eligible to participate in the primary auction of Central Government securities,(b) However, resident individuals, Hindu Undivided Families (HUF), Non-Resident Indians (NRI) and Overseas Citizens of India (OCI) are eligible to undertake only long position in 'When Issued' securities. (c) Entities other than scheduled commercial banks and Primary Dealers (PDs), shall close their short positions, if any, by the close of trading on the date of auction of the underlying Central Government security.

When Issued transactions would commence after the issue of a security is notified by the Central Government and it would cease at the close of trading on the date of auction. All 'When Issued' transactions for all trade dates shall be contracted for settlement on the date of issue. When Issued' transactions shall be undertaken only on the Negotiated Dealing System-Order Matching (NDS-OM) platform. However, an existing position in a 'When Issued' security may be closed either on the NDS-OM platform or outside the NDS-OM platform, i.e., through Over-the-Counter (OTC) market. The open position limits are prescribed in the directions. All NDS-OM members participating in the 'When Issued'

market are required to have in place a written policy on 'When Issued' trading which should be approved by the Board of Directors or equivalent body.

"Short sale" means sale of a security one does not own. RBI vide its notification FMRD.DIRD.05/14.03.007/2018-19 dated July 25, 2018 has issued Short Sale (Reserve Bank) Directions, 2018 applicable to 'Short Sale' transactions in Central Government dated securities. Banks may treat sale of a security held in the investment portfolio as a short sale and follow the process laid down in these directions. These transactions shall be referred to as 'notional' short sales. For the purpose of these guidelines, short sale would include 'notional' short sale.

Entities eligible to undertake short sales are (a) Scheduled commercial banks, (b) Primary Dealers, (c) Urban Cooperative Banks as permitted under circular UBD.BPD (PCB). Circular No.9/09.29.000/2013-14 dated September 4, 2013 and (d) Any other regulated entity which has the approval of the concerned regulator (SEBI, IRDA, PFRDA, NABARD, NHB). The maximum amount of a security (face value) that can be short sold is (a) for Liquid securities: 2% of the total outstanding stock of each security, or, ₹ 500 crore, whichever is higher; (b) for other securities: 1% of the total outstanding stock of each security, or, ₹ 250 crore, whichever is higher. The list of liquid securities shall be disseminated by FIMMDA/FBIL from time to time. Short sales shall be covered within a period of three months from the date of transaction (inclusive of the date). Banks undertaking 'notional' short sales shall ordinarily borrow securities from the repo market to meet delivery obligations, but in exceptional situations of market stress (e.g., short squeeze), it may deliver securities from its own investment portfolio. If securities are delivered out of its own portfolio, it must be accounted for appropriately and reflect the transactions as internal borrowing. It shall be ensured that the securities so borrowed are brought back to the same portfolio, without any change in book value.

21. What are the basic mathematical concepts one should know for calculations involved in bond prices and yields?

The time value of money functions related to calculation of Present Value (PV), Future Value (FV), etc. are important mathematical concepts related to bond market. An outline of the same with illustrations is provided in **Box II** below.

Box II

Time Value of Money

Money has time value as a Rupee today is more valuable and useful than a Rupee a year later.

The concept of **time value of money** is based on the premise that an investor prefers to receive a payment of a fixed amount of money today, rather than an equal amount in the future, all else being equal. In particular, if one receives

the payment today, one can then earn interest on the money until that specified future date. Further, in an inflationary environment, a Rupee today will have greater purchasing power than after a year.

Present value of a future sum

The present value formula is the core formula for the time value of money. The present value (PV) formula has four variables, each of which can be solved for:

Present Value (PV) is the value at time=0
Future Value (FV) is the value at time=n
i is the rate at which the amount will be compounded each period
n is the number of periods

$$PV = \frac{FV}{(1+i)^n}$$

The cumulative present value of future cash flows can be calculated by adding the contributions of FV_t , the value of cash flow at time=t

$$PV = \sum_{t=0}^{n} \frac{FV_t}{(1+i)^t}$$

An illustration

Taking the cash flows as;

Period (in Yrs)	1	2	3
Amount	100	100	100

Assuming that the interest rate is at 10% per annum;

The discount factor for each year can be calculated as $1/(1+interest\ rate)^n$ o. of years

The present value can then be worked out as Amount x discount factor

The PV of ₹100 accruing after 3 years:

Year	Amount	discount factor	P.V.
1	100	0.9091	90.91
2	100	0.8264	82.64
3	100	0.7513	75.13

The cumulative present value = 90.91+82.64+75.13 = ₹ 248.69

Net Present Value (NPV)

Net present value (NPV) or **net present worth (NPW)** is defined as the present value of net cash flows. It is a standard method for using the time value of money to appraise long-term projects. Used for capital budgeting, and widely throughout economics, it measures the excess or shortfall of cash flows, in present value (PV) terms, once financing charges are met.

Formula

Each cash inflow/outflow is discounted back to its present value (PV). Then they are summed. Therefore

$$NPV = \sum_{t=0}^{N} \frac{C_t}{(1+r)^t}$$

Where

t - the time of the cash flow

N - the total time of the project

 $\it r$ - the discount rate (the rate of return that could be earned on an investment in the financial markets with similar risk.)

 C_t - the net cash flow (the amount of cash) at time t (for educational purposes, C_0 is commonly placed to the left of the sum to emphasize its role as the initial investment.).

In the illustration given above under the Present value, if the three cash flows accrues on a deposit of $\stackrel{?}{\stackrel{?}{?}}$ 240, the NPV of the investment is equal to $248.69-240=\stackrel{?}{\stackrel{?}{?}}$ 8.69

22. How is the Price of a bond calculated? What is the total consideration amount of a trade and what is accrued interest?

The price of a bond is nothing but the sum of present value of all future cash flows of the bond. The interest rate used for discounting the cash flows is the Yield to Maturity (YTM) (explained in detail in question no. 24) of the bond. Price can be calculated using the excel function 'Price' (please refer to Annex 6).

Accrued interest is the interest calculated for the broken period from the last coupon day till a day prior to the settlement date of the trade. Since the seller of the security is holding the security for the period up to the day prior to the settlement date of the trade, he is entitled to receive the coupon for the period held. During settlement of the trade, the buyer of security will pay the accrued interest in addition to the agreed price and pays the 'consideration amount'.

An illustration is given below;

For a trade of ₹ 5 crore (face value) of security 8.83% 2023 for settlement date Jan 30, 2014 at a price of ₹100.50, the consideration amount payable to the seller of the security is worked out below:

Here the price quoted is called 'clean price' as the 'accrued interest' component is not added to it.

36

Accrued interest:

The last coupon date being Nov 25, 2013, the number of days in broken period till Jan 29, 2014 (one day prior to settlement date i.e. on trade day) are 65.

The accrued interest on ₹100 face value for 65 days = 8.83 x (65/360)

= ₹1.5943

When we add the accrued interest component to the 'clean price', the resultant price is called the 'dirty price'. In the instant case, it is 100.50+1.5943 = ₹102.0943

The total consideration amount = Face value of trade x dirty price

 $= 5,00,00,000 \times (102.0943/100)$

= ₹ 5,10,47,150

23. What is the relationship between yield and price of a bond?

If market interest rate levels rise, the price of a bond falls. Conversely, if interest rates or market yields decline, the price of the bond rises. In other words, the yield of a bond is inversely related to its price. The relationship between yield to maturity and coupon rate of bond may be stated as follows:

- When the market price of the bond is less than the face value, i.e., the bond sells at a discount, YTM > > coupon yield.
- When the market price of the bond is more than its face value, i.e., the bond sells at a premium, coupon yield >> YTM.
- When the market price of the bond is equal to its face value, i.e., the bond sells at par,
 YTM = coupon yield.

24. How is the yield of a bond calculated?

24.1 An investor who purchases a bond can expect to receive a return from one or more of the following sources:

- The coupon interest payments made by the issuer;
- Any capital gain (or capital loss) when the bond is sold/matured; and
- Income from reinvestment of the interest payments that is interest-on-interest.

The three yield measures commonly used by investors to measure the potential return from investing in a bond are briefly described below:

i) Coupon Yield

24.2 The coupon yield is simply the coupon payment as a percentage of the face value. Coupon yield refers to nominal interest payable on a fixed income security like G-Sec. This is the fixed return the Government (i.e., the issuer) commits to pay to the investor.

Coupon yield thus does not reflect the impact of interest rate movement and inflation on

the nominal interest that the Government pays.

Coupon yield = Coupon Payment / Face Value

Illustration:

Coupon: 8.24

Face Value: ₹100

Market Value: ₹103.00

Coupon yield = 8.24/100 = 8.24%

ii) Current Yield

24.3 The current yield is simply the coupon payment as a percentage of the bond's

purchase price; in other words, it is the return a holder of the bond gets against its

purchase price which may be more or less than the face value or the par value. The

current yield does not take into account the reinvestment of the interest income received

periodically.

Current yield = (Annual coupon rate / Purchase price) X100

Illustration:

The current yield for a 10 year 8.24% coupon bond selling for ₹103.00 per ₹100

par value is calculated below:

Annual coupon interest = 8.24% x ₹100 = ₹8.24

Current yield = $(8.24/103) \times 100 = 8.00\%$

The current yield considers only the coupon interest and ignores other sources of return

that will affect an investor's return.

iii) Yield to Maturity

24.4 Yield to Maturity (YTM) is the expected rate of return on a bond if it is held until its

maturity. The price of a bond is simply the sum of the present values of all its remaining

cash flows. Present value is calculated by discounting each cash flow at a rate; this rate is

the YTM. Thus, YTM is the discount rate which equates the present value of the future

cash flows from a bond to its current market price. In other words, it is the internal rate of

return on the bond. The calculation of YTM involves a trial-and-error procedure. A

calculator or software can be used to obtain a bond's YTM easily (please see the **Box III**).

38

Box III

YTM Calculation

YTM could be calculated manually as well as using functions in any standard spread sheet like MS Excel.

Manual (Trial and Error) Method

Manual or trial and error method is complicated because G-Secs have many cash flows running into future. This is explained by taking an example below.

Take a two year security bearing a coupon of 8% and a price of say ₹ 102 per face value of ₹ 100; the YTM could be calculated by solving for 'r' below. Typically, it involves trial and error by taking a value for 'r' and solving the equation and if the right hand side is more than 102, take a higher value of 'r' and solve again. Linear interpolation technique may also be used to find out exact 'r' once we have two 'r' values so that the price value is more than 102 for one and less than 102 for the other value.

$$102 = 4/(1+r/2)^{1} + 4/(1+r/2)^{2} + 4/(1+r/2)^{3} + 104/(1+r/2)^{4}$$

Spread Sheet Method using MS Excel

In the MS Excel programme, the following function could be used for calculating the yield of periodically coupon paying securities, given the price. *YIELD* (settlement, maturity, rate, price, redemption, frequency, basis)

Wherein;

Settlement is the security's settlement date. The security settlement date is the date on which the security and funds are exchanged. Maturity is the security's maturity date. The maturity date is the date when the security expires.

Rate is the security's annual coupon rate.

Price is the security's price per ₹100 face value.

Redemption is the security's redemption value per ₹100 face value.

Frequency is the number of coupon payments per year. (2 for Government bonds in India)

Basis is the type of day count basis to use. (4 for Government bonds in India which uses 30/360 basis)

25. What are the day count conventions used in calculating bond yields?

Day count convention refers to the method used for arriving at the holding period (number of days) of a bond to calculate the accrued interest. As the use of different day count conventions can result in different accrued interest amounts, it is appropriate that all the participants in the market follow a uniform day count convention.

For example, the conventions followed in Indian market are given below.

Bond market: The day count convention followed is 30/360, which means that irrespective of the actual number of days in a month, the number of days in a month is taken as 30 and the number of days in a year is taken as 360.

Money market: The day count convention followed is actual/365, which means that the actual number of days in a month is taken for number of days (numerator) whereas the

number of days in a year is taken as 365 days. Hence, in the case of T-Bills, which are essentially money market instruments, money market convention is followed.

In some countries, participants use actual/actual, some countries use actual/360 while some use 30/actual. Hence the convention changes in different countries and in different markets within the same country (eg. Money market convention is different than the bond market convention in India).

26. How is the yield of a T- Bill calculated?

It is calculated as per the following formula

$$Yield = \begin{pmatrix} 100-P \\ ----- \\ P \end{pmatrix} X \begin{pmatrix} 365 \\ ---- \\ D \end{pmatrix} X 100$$

Wherein:

P – Purchase price

D - Days to maturity

Day Count: For T- Bills, = [actual number of days to maturity/365]

Illustration

Assuming that the price of a 91 day T-- bill at issue is ₹ 98.20, the yield on the same would be

After say, 41 days, if the same T- bill is trading at a price of ₹99, the yield would then be

Note that the remaining maturity of the T-Bill is 50 days (91-41).

27. What is Duration?

27.1 Duration (also known as Macaulay Duration) of a bond is a measure of the time taken to recover the initial investment in present value terms. In simplest form, duration refers to the payback period of a bond to break even, i.e., the time taken for a bond to repay its own purchase price. Duration is expressed in number of years. A step by step approach for working out duration is given in the **Box IV** below.

Box: IV

Calculation for Duration

First, each of the future cash flows is discounted to its respective present value for each period. Since the coupons are paid out every six months, a single period is equal to six

months and a bond with two years maturity will have four time periods.

Second, the present values of future cash flows are multiplied with their respective time periods (these are the weights). That is the PV of the first coupon is multiplied by 1, PV of second coupon by 2 and so on.

Third, the above weighted PVs of all cash flows is added and the sum is divided by the current price (total of the PVs in step 1) of the bond. The resultant value is the duration in no. of periods. Since one period equals to six months, to get the duration in no. of year, divide it by two. This is the time period within which the bond is expected to pay back its own value if held till maturity.

Illustration:

Taking a bond having 2 years maturity, and 10% coupon, and current price of ₹ 101.79, the cash flows will be (prevailing 2 year yield being 9%):

Time period (half year)	1	2	3	4	Total
Inflows (₹)	5	5	5	105	
PV at a yield of 9%	4.78	4.58	4.38	88.05	101.79
PV*time	4.78	9.16	13.14	352.20	379.28

Duration in number of periods = 379.28/101.79 = 3.73

Duration in years = 3.73/2 = 1.86 years

More formally, duration refers to:

- a) The weighted average term (time from now to payment) of a bond's cash flows or of any series of linked cash flows.
- b) The higher the coupon rate of a bond, the shorter the duration (if the term of the bond is kept constant).
- c) Duration is always less than or equal to the overall life (to maturity) of the bond.
- d) Only a zero coupon bond (a bond with no coupons) will have duration equal to its maturity.

What is Modified Duration?

27.2 Modified duration (MD) is a modified version of Macaulay Duration. It refers to the change in value of the security to one per cent change in interest rates (Yield). The formula is

Illustration

In the above example given in Box IV, MD = 1.86/(1+0.09/2) = 1.78

Duration is useful primarily as a measure of the sensitivity of a bond's market price to interest rate (i.e., yield) movements. It is approximately equal to the percentage change in price for one percent change in yield. For example the duration is the approximate percentage by which the value of the bond will fall for a 1% per annum increase in market interest rate. So, a 15-year bond with a duration of 7 years would fall approximately 7% in value if the interest rate increased by 1% per annum. In other words, duration is the elasticity of the bond's price with respect to interest rates. This ignores convexity explained in para 24.7

What is PV 01?

27.3 PV01 describes the actual change in price of a bond if the yield changes by one basis point (equal to one hundredth of a percentage point). It is the present value impact of 1 basis point (0.01%) (1%=100 bps) movement in interest rate. It is often used as a price alternative to duration (a time measure). Higher the PV01, the higher would be the volatility (sensitivity of price to change in yield).

Illustration

From the modified duration (given in the illustration under 27.2), we know that the security value will change by 1.78% for a change of 100 basis point (1%) change in the yield. In value terms that is equal to 1.78*(101.79/100) = ₹ 1.81.

Hence the PV01 = 1.81/100 = ₹ 0.018, which is 1.8 paise. Thus, if the yield of a bond with a Modified Duration of 1.78 years moves from say 9% to 9.05% (5 basis points), the price of the bond moves from ₹101.79 to ₹101.70 (reduction of 9 paise, i.e., 5x1.8 paise).

What is Convexity?

27.4 Calculation of change in price for change in yields based on duration works only for small changes in yields. This is because the relationship between bond price and yield is not strictly linear. Over large variations in yields, the relationship is curvilinear i.e., the reduction in option free bond price is less than the change calculated based only on duration for yield increase, and increase in option free bond price will be more than the change calculated based only on duration for yield decrease. This is measured by a concept called convexity, which is the change in duration of a bond due to change in the yield of the bond.

28. What are the important guidelines for valuation of securities?

28.1 For Cooperative banks, investments classified under 'Held to Maturity' (HTM) category need not be marked to market and will be carried at acquisition cost unless it is

more than the face value, in which case the premium should be amortized over the period remaining to maturity. The individual scrip in the 'Available for Sale' (AFS) category in the books of the cooperative banks will be marked to market at the year-end or at more frequent intervals. The individual scrip in the 'Held for Trading' (HFT) category will be marked to market at monthly or at more frequent intervals. The book value of individual securities in AFS and HFT categories would not undergo any change after marking to market.

28.2 RBI vide FMRD.DIRD.7/14.03.025/2017-18 dated March 31, 2018 has notified that Financial Benchmark India Pvt. Ltd (FBIL) has been advised to assume the responsibility for administering valuation of Government securities with effect from March 31, 2018. From this date, FIMMDA has ceased to publish prices/yield of Government securities and this role has been taken over by FBIL. FBIL had commenced publication of the G-Sec and SDL valuation benchmarks based on the extant methodology. Going forward, FBIL will undertake a comprehensive review of the valuation methodology. RBI regulated entities, including banks, non-bank financial companies, Primary Dealers, Co-Operative banks and All India Financial Institutions who are required to value Government securities using prices published by FIMMDA as per previous directions may use FBIL prices with effect from March 31, 2018. Other market participants who have been using Govt. securities prices/yields published by FIMMDA may use the prices/yields published by FBIL for valuation of their investment portfolio.

28.3 State Development Loans were previously valued by applying YTM method by marking it up by a spread of 25 basis points on the Central G-Sec yield of the corresponding residual maturity, whereas for corporate bonds the spreads given by the FIMMDA need to be added. RBI vide its notification DBR.BP.BC.No.002/21.04.141/2018-19 dated July 27, 2018 decided that securities issued by each state government, i.e., State Development Loans (SDLs), shall be valued in a manner which would objectively reflect their fair value based on observed prices/yields and Financial Benchmarks India Pvt. Ltd. (FBIL) shall make available prices for valuation of SDLs based on the above principles. Brief details of valuation methodology is provided in Box V.

Box: V

A framework in this regard has been formulated by FBIL having the following elements: (a) On any business day, the secondary market prices/YTM of SDLs and the auction prices/YTM of SDLs, as available, will be used for their valuation. However, the secondary market trades that are referred to the Dispute Resolution Committee (DRC) of the Fixed Income Money Market and Derivatives Association of India (FIMMDA) and the

reversed trades when they occur, will be excluded, (b) Interpolation/ extrapolation technique will be used in respect of the remaining SDLs which do not trade on that day, and (c) Consistency/market alignment check, as applicable, will be applied in respect of all traded prices/YTM.

The methodology seeks to strike a judicious and prudent balance between two opposing considerations: Since the number of actual/observed prices in respect of SDLs are very small, the opportunity cost of not including any actual/observed price is high (consequence of the so-called Type 1 error). However, sufficient care has been exercised, by way of the imposition of a set of objective criteria, to make sure that (i) offmarket data are excluded, and (ii) no incentive for market manipulation is provided (reducing the possibility of the so called Type 2 error).

The detailed valuation methodology along with illustrations is provided on FBIL website at link https://www.fbil.org.in/uploads/general/FBIL-SDL Valuation Methodology.pdf

28.4 In the case of corporate bonds, the spread that need to be added to the corresponding yield on central G-Sec will be published by the FIMMDA from time to time. FIMMDA gives out the information on corporate bond spreads for various ratings of bonds. While valuing a bond, the appropriate spread has to be added to the corresponding CG yield and the bond has to be valued using the standard 'Price' formula.

29. What are the risks involved in holding G-Secs? What are the techniques for mitigating such risks?

G-Secs are generally referred to as risk free instruments as sovereigns rarely default on their payments. However, as is the case with any financial instrument, there are risks associated with holding the G-Secs. Hence, it is important to identify and understand such risks and take appropriate measures for mitigation of the same. The following are the major risks associated with holding G-Secs:

- 29.1 **Market risk** Market risk arises out of adverse movement of prices of the securities due to changes in interest rates. This will result in valuation losses on marking to market or realizing a loss if the securities are sold at adverse prices. Small investors, to some extent, can mitigate market risk by holding the bonds till maturity so that they can realize the yield at which the securities were actually bought.
- 29.2 **Reinvestment risk** Cash flows on a G-Sec includes a coupon every half year and repayment of principal at maturity. These cash flows need to be reinvested whenever they are paid. Hence there is a risk that the investor may not be able to reinvest these

proceeds at yield prevalent at the time of making investment due to decrease in interest rates prevailing at the time of receipt of cash flows by investors.

29.3 *Liquidity risk* – Liquidity in G-Secs is referred to as the ease with which security can be bought and sold i.e. availability of buy-sell quotes with narrow spreads. Liquidity risk refers to the inability of an investor to liquidate (sell) his holdings due to non-availability of buyers for the security, i.e., no trading activity in that particular security or circumstances resulting in distressed sale (selling at a much lower price than its holding cost) causing loss to the seller. Usually, when a liquid bond of fixed maturity is bought, its tenor gets reduced due to time decay. For example, a 10-year security will become 8 year security after 2 years due to which it may become illiquid. The bonds also become illiquid when there are no frequent reissuances by the issuer (RBI) in those bonds. Bonds are generally reissued till a sizeable amount becomes outstanding under that bond. However, issuer and sovereign have to ensure that there is no excess burden on Government at the time of maturity of the bond as very large amount maturing on a single day may affect the fiscal position of Government. Hence, reissuances for securities are generally stopped after outstanding under that bond touches a particular limit. Due to illiquidity, the investor may need to sell at adverse prices in case of urgent funds requirement. However, in such cases, eligible investors can participate in market repo and borrow the money against the collateral of such securities.

Risk Mitigation

29.4 Holding securities till maturity could be a strategy through which one could avoid market risk. Rebalancing the portfolio wherein the securities are sold once they become short term and new securities of longer tenor are bought could be followed to manage the portfolio risk. However, rebalancing involves transaction and other costs and hence needs to be used judiciously. Market risk and reinvestment risk could also be managed through Asset Liability Management (ALM) by matching the cash flows with liabilities. ALM could also be undertaken by matching the duration of the assets and liabilities.

Advanced risk management techniques involve use of derivatives like Interest Rate Swaps (IRS) through which the nature of cash flows could be altered. However, these are complex instruments requiring advanced level of expertise for proper understanding. Adequate caution, therefore, need to be observed for undertaking the derivatives transactions and such transactions should be undertaken only after having complete understanding of the associated risks and complexities.

30. What is Money Market?

- 30.1 While the G-Secs market generally caters to the investors with a long-term investment horizon, the money market provides investment avenues of short term tenor. Money market transactions are generally used for funding the transactions in other markets including G-Secs market and meeting short term liquidity mismatches. By definition, money market is for a maximum tenor of one year. Within the one year, depending upon the tenors, money market is classified into:
- i. Overnight market The tenor of transactions is one working day.
- ii. Notice money market The tenor of the transactions is from 2 days to 14 days.
- iii. Term money market The tenor of the transactions is from 15 days to one year.

What are the different money market instruments?

30.2 Money market instruments include call money, repos, T- Bills (for details refer para 1.3), Cash Management Bills (for details refer para 1.4), Commercial Paper, Certificate of Deposit and Collateralized Borrowing and Lending Obligations (CBLO).

Call money market

30.3 Call money market is a market for uncollateralized lending and borrowing of funds. This market is predominantly overnight and is open for participation only to scheduled commercial banks and the primary dealers.

Repo market

- 30.4 Repo or ready forward contact is an instrument for borrowing funds by selling securities with an agreement to repurchase the said securities on a mutually agreed future date at an agreed price which includes interest for the funds borrowed.
- 30.5 The reverse of the repo transaction is called 'reverse repo' which is lending of funds against buying of securities with an agreement to resell the said securities on a mutually agreed future date at an agreed price which includes interest for the funds lent.
- 30.6 It can be seen from the definition above that there are two legs to the same transaction in a repo/ reverse repo. The duration between the two legs is called the 'repo period'. Predominantly, repos are undertaken on overnight basis, i.e., for one day period. Settlement of repo transactions happens along with the outright trades in G-Secs.
- 30.7 The consideration amount in the first leg of the repo transactions is the amount borrowed by the seller of the security. On this, interest at the agreed 'repo rate' is

calculated and paid along with the consideration amount of the second leg of the transaction when the borrower buys back the security. The overall effect of the repotransaction would be borrowing of funds backed by the collateral of G-Secs.

30.8 The repo market is regulated by the Reserve Bank of India. All the above mentioned repo market transactions should be traded/reported on the electronic platform called the Clearcorp Repo Order Matching System (CROMS).

30.9 As part of the measures to develop the corporate debt market, RBI has permitted select entities (scheduled commercial banks excluding RRBs and LABs, PDs, all-India FIs, NBFCs, mutual funds, housing finance companies, insurance companies) to undertake repo in corporate debt securities. This is similar to repo in G-Secs except that corporate debt securities are used as collateral for borrowing funds. Only listed corporate debt securities that are rated 'AA' or above by the rating agencies are eligible to be used for repo. Commercial paper, certificate of deposit, non-convertible debentures of original maturity less than one year are not eligible for this purpose. These transactions take place in the OTC market and are required to be reported on FIMMDA platform within 15 minutes of the trade for dissemination of trade information. They are also to be reported on the clearing house of any of the exchanges for the purpose of clearing and settlement.

Triparty Repo

"Tri-party repo" means a repo contract where a third entity (apart from the borrower and lender), called a Tri-Party Agent, acts as an intermediary between the two parties to the repo to facilitate services like collateral selection, payment and settlement, custody and management during the life of the transaction. Funds borrowed under repo including triparty repo in government securities shall be exempted from CRR/SLR computation and the security acquired under repo shall be eligible for SLR provided the security is primarily eligible for SLR as per the provisions of the Act under which it is required to be maintained.

Tri Party Repo Dealing System (TREPS) facilitates, borrowing and lending of funds, in Triparty Repo arrangement. CCIL is the Central Counterparty to all trades from TREPS and also perform the role and responsibilities of Triparty Repo Agent. All the repo eligible entities are entitled to participate in Triparty Repo. The entity type admitted include, Public Sector Banks, Private Banks, Foreign Banks, Co-operative Banks, Financial Institutions, Insurance Companies, Mutual Funds, Primary Dealers, Bank cum Primary Dealers, NBFCs, Corporates, Provident/ Pension Funds, Payment Banks, Small Finance Banks, etc.

TREPS Dealing System is an anonymous order matching System provided by CCDS (Clearcorp Dealing Systems (India) Ltd) to enable Members to borrow and lend funds. It also disseminates online information regarding deals concluded, volumes, rate etc., and such other notifications as relevant to borrowing and lending under Triparty Repo by the members. The borrowing and/ or lending can be done for settlement type T+0 and T+1.

Commercial Paper (CP)

30.13 Commercial Paper (CP) is an unsecured money market instrument issued in the form of a promissory note and held in a dematerialized form through any of the depositories approved by and registered with SEBI. A CP is issued in minimum denomination of ₹ 5 lakh and multiples thereof and shall be issued at a discount to face value No issuer shall have the issue of CP underwritten or co-accepted and options (call/put) are not permitted on a CP. Companies, including NBFCs and AIFIs, other entities like co-operative societies, government entities, trusts, limited liability partnerships and any other body corporate having presence in India with net worth of ₹ 100 cr or higher and any other entities specifically permitted by RBI are eligible to issue Commercial papers subject to conditions specified by RBI. All residents, and non-residents permitted to invest in CPs under Foreign Exchange Management Act (FEMA), 1999 are eligible to invest in CPs; however, no person can invest in CPs issued by related parties either in the primary or secondary market. Investment by regulated financial sector entities will be subject to such conditions as the concerned regulator may impose.

RBI has issued Reserve Bank Commercial Paper Directions 2017 - FMRD.DIRD.01/CGM (TRS) - 2017 dated August 10, 2017

Certificate of Deposit (CD)

30.14 Certificate of Deposit (CD) is a negotiable money market instrument and issued in dematerialised form or as a Usance Promissory Note, for funds deposited at a bank or other eligible financial institution for a specified time period. Banks can issue CDs for maturities from 7 days to one year whereas eligible FIs can issue for maturities from 1 year to 3 years.

31. What are the role and functions of FIMMDA & FBIL

31.1 The Fixed Income Money Market and Derivatives Association of India (FIMMDA), an association of Scheduled Commercial Banks, Public Financial Institutions, Primary Dealers and Insurance Companies was incorporated as a Company under section 25 of the Companies Act, 1956 on June 3, 1998. FIMMDA is a voluntary market body for the bond, money and derivatives markets. FIMMDA has members representing all major

institutional segments of the market. The membership includes Nationalized Banks such as State Bank of India, its associate banks and other nationalized banks; Private sector banks such as ICICI Bank, HDFC Bank; Foreign Banks such as Bank of America, Citibank, Financial institutions such as IDFC, EXIM Bank, NABARD, Insurance Companies like Life Insurance Corporation of India (LIC), ICICI Prudential Life Insurance Company, Birla Sun Life Insurance Company and all Primary Dealers.

31.2 FIMMDA represents market participants and aids the development of the bond, money and derivatives markets. It acts as an interface with the regulators on various issues that impact the functioning of these markets. FIMMDA also plays a constructive role in the evolution of best market practices by its members so that the market as a whole operates transparently as well as efficiently.

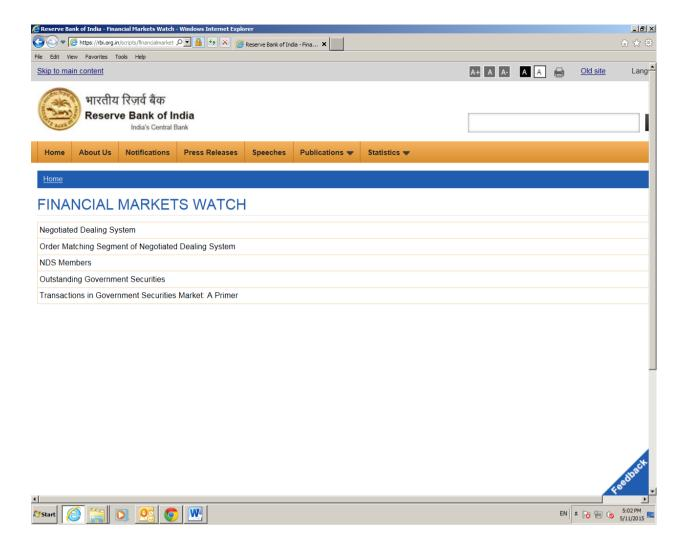
31.3 Financial Benchmarks India Pvt. Ltd (FBIL) was incorporated in 2014 as per the recommendations of the Committee on Financial Benchmarks. FBIL has taken over existing benchmarks such as Mumbai Inter-Bank Outright Rate (MIBOR) and option volatility and introduced new benchmarks such as Market Repo Overnight Rate (MROR), Certificate of Deposits (CDs) and T-Bills yield curves. The development of FBIL as an independent organisation for administration of all financial market benchmarks including valuation benchmarks is important for the credibility of these benchmarks and integrity of financial markets. FBIL has assumed the responsibility for administering valuation of Government securities with effect from March 31, 2018.

FBIL has also assumed the responsibility for computation and dissemination of the daily "Reference Rate" for Spot USD/INR and other major currencies against the Rupee, which was previously being done by the Reserve Bank.

32. What are the various websites that give information on G-Secs?

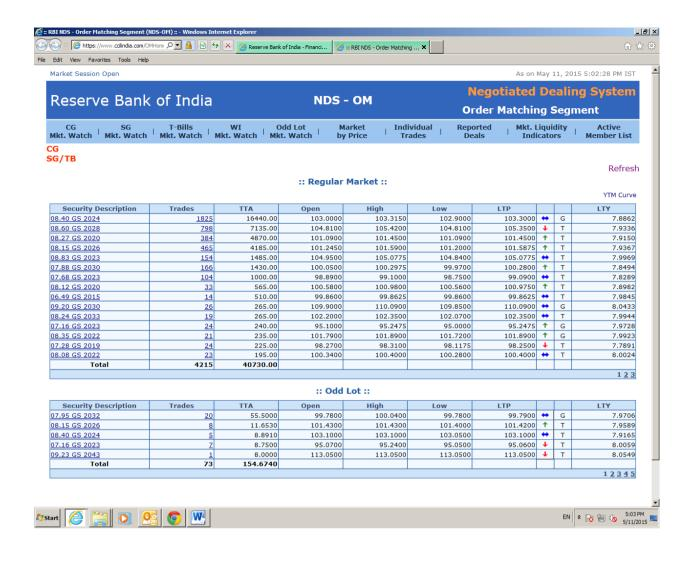
32.1. RBI financial market watch - https://rbi.org.in/scripts/financialmarketswatch.aspx

This site provides links to information on prices of G-Secs on NDS-OM, money market and other information on G-Secs like outstanding stock etc.



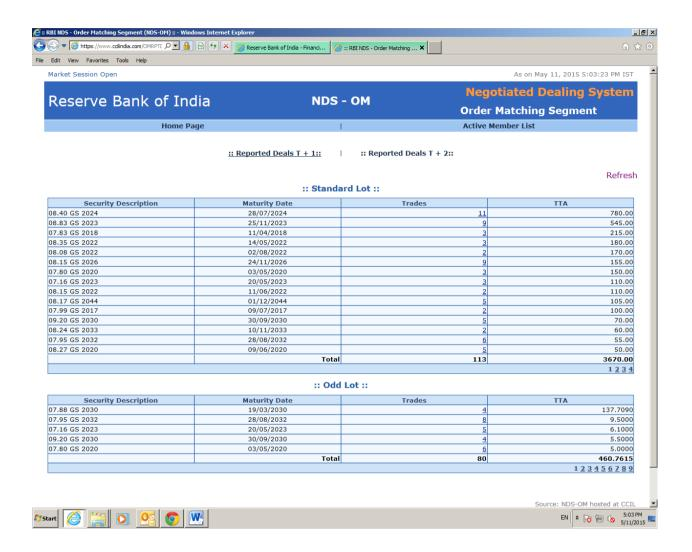
32.2. NDS-OM market watch https://www.ccilindia.com/OMHome.aspx

This site provides real-time information on traded as well as quoted prices of G-Secs, both in Order matching and Reporting segment. In addition, prices of When Issued (WI) (whenever trading takes place) segment are also provided.



32.3. Reported deals on NDS-OM: https://www.ccilindia.com/OMRPTDeals.aspx

This site provides information on prices of G-Secs in OTC market as reported. One can see chronological traded price levels and quantity in various securities.



32.4 FBIL – www.fbil.org.in

Financial Benchmark India Private Ltd (FBIL) was jointly promoted by Fixed Income Money Market & Derivative Association of India (FIMMDA), Foreign Exchange Dealers' Association of India (FEDAI) and Indian Banks' 'Association (IBA). It was incorporated on 9th December 2014 under the Companies Act 2013. It was recognised by Reserve bank of India as an independent Benchmark administrator on 2nd July 2015.

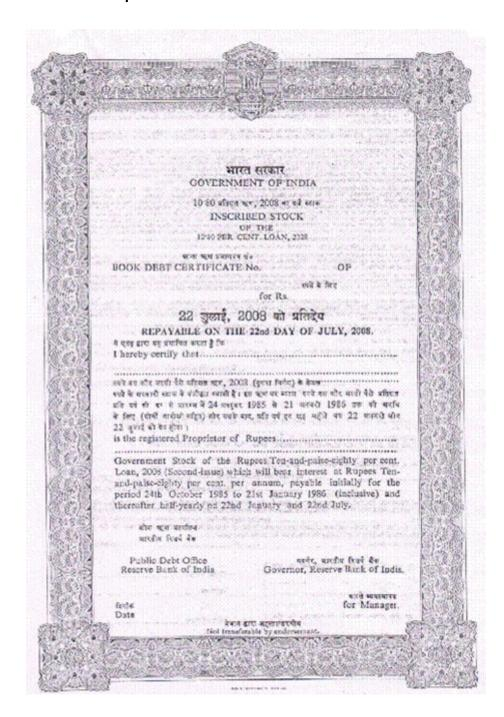
The company is run by a Board of Directors, assisted by an oversight committee. The main object of the company is to act as the administrators of the Indian interest rate and foreign exchange benchmarks and to introduce and implement policies and procedures to handle the benchmarks. It also will make policies for possible cessation of any benchmark

and to follow steps for ensuring orderly transition to the new benchmarks. FBIL will review each benchmark to ensure that the benchmarks accurately represent the economic realities of the interest that it intends to measure. It will take up/consider such other benchmarks as may be required from time to time by periodically assessing the emerging needs of the end -users.

32.5 FIMMDA - http://www.fimmda.org/

This site provides a host of information on market practices for all the fixed income securities including G-Secs. Accessing information from this site requires a valid login and password which are provided by FIMMDA to the eligible entities.

Specimen of a G-Sec - Stock Certificate



Annex 2

List of Primary Dealers (As on April 01, 2020)

· ·	DANK DDIMADY DEALEDS
STANDALONE PRIMARY DEALERS	BANK PRIMARY DEALERS
ICICI Securities Primary Dealership Limited	Bank of America, N.A.
ICICI Centre	One BKC, 'A' Wing
H.T.Parekh Marg	'G' Block, Bandra Kurla Complex
Churchgate	Bandra (E), Mumbai – 400 051
Mumbai- 400 020	Phone: 022-66323111
Phone: (022) 22882460/70, 66377421	
Morgan Stanley India Primary Dealer Pvt.	Bank Of Baroda
Ltd.	Specialised Integrated Treasury
18F / 19F One Indiabulls Centre	4 th & 5 th Floor, Baroda Sun Tower,
Tower 2, Jupiter Mills Compound	C-34, G-Block, Bandra Kurla Complex
Elphinstone Road	Bandra East, Mumbai-400 051
Mumbai - 400013	Phone:(022) 66363636 / 67592705
Phone: (022) 61181000	
Fax: (022) 61181011	
Nomura Fixed Income Securities Pvt. Ltd.	Canara Bank
Ceejay House, 11th Level	Domestic Back Office
Plot F, Shivsagar Estate	Integrated Treasury Wing
Dr.Annie Besant Road	VI Floor, Canara Bank Building
Worli	C-14, G Block, Bandra Kurla Complex
Mumbai - 400 018	Bandra East
Phone: (022) 40374037	Mumbai- 400 051
Fax: (022) 40374111	Phone: (022) 26725126, 123
PNB Gilts Ltd.	Citibank N.A
5, Sansad Marg	FIFC, 12 th floor,
New Delhi- 110 001	C-54 and 55,
Phone: Mumbai - (022) 22693315/17	G block, Bandra Kurla Complex,
New Delhi - (011) 23325751,22693315/17	Mumbai – 400 051.
New Deim - (011) 25525/51,22095515/1/	
CDI DEIII I 41	Phone: (022) 6175 7187
SBI DFHI Ltd	Union Bank of India
3rd Floor, Voltas House, 23, J.N.Heredia	Treasury Branch,
Marg, Ballard Estate, Mumbai- 400 001	Central Office,
Phone:(022) 22625970/73, 22610490,	Union Bank Bhavan, 3rd Floor,
66364696	239, Vidhan Bhavan Marg,
	Nariman Point,
	Mumbai 400 021
	Ph 022-22892118/22892102
STCI Primary Dealer Limited	HDFC Bank Ltd.
Marathon Innova, Marathon Nextgen	Treasury Mid Office,
Compound, Off Ganpatrao Kadam Marg,	1st Floor,HDFC Bank House
Lower Parel(W), Mumbai- 400 013	Senapati Bapat Marg, Lower Parel
Phone:(022) 30031100, 66202261/2200	Mumbai- 400 013
	Phone:(022) 24904702/4935/
	3899,66521372/9892975232
Goldman Sachs (India) Capital Markets Pvt.	Hongkong and Shanghai Banking Corpn. Ltd.(HSBC)
Ltd.	Treasury Services
951-A, Rational House, Appasaheb Marathe	52/60, Mahatma Gandhi Road
Marg, Prabhadevi, Mumbai 400 025	Mumbai- 400 001
Phone: (022) 66169000	Phone:(022) 22681031/34/33,

22623329/22681031/34/38
J P Morgan Chase Bank N.A, Mumbai Branch
J.P. Morgan Tower
Off C.S.T. Road, Kalina
Santacruz (East)
Mumbai - 400 098
Phone -61573000
Fax- 61573990 & 61573916
Kotak Mahindra Bank Ltd.
27BKC, 5 th Floor
Plot No. C-27, G-Block
Bandra Kurla Complex
Bandra East
Mumbai 400 051.
Phone:(022) 6659 6022/6454, 66596235/6454
Standard Chartered Bank
Financial Markets
Financial Market Operation
Crescenzo, 5th Floor
Plot no. C-38 & 39, G – Block
Bandra Kurla Complex
Mumbai – 400 051
Phone: (022) 61158893
Axis Bank Ltd.
Treasury Operations
Corporate Office, 4 th Floor, Axis House
Bombay Dyeing Compound
Pandurang Budhkar Marg
Worli, Mumbai - 400 025
Phone- (022) 24254430, 24254434 Fax- (022) 24252400 / 5400
IDBI Bank Limited
IDBI Tower, Cuffe Parade Mumbai- 400 005
Phone- (022) 66263351
Deutsche Bank AG
C-70, G Block, Bandra Kurla Complex
Mumbai-400051
Phone: (022) 71804444
Yes Bank Limited
Yes Bank Tower, IFC 2, Elphinstone (W), Senapati
Bapat Marg, Mumbai-400013
Phone: (022) 33669000

^{*} Bank PDs are those which take up PD business departmentally as part of the bank itself.

Update to the list of Primary dealers is available on the RBI website at https://www.rbi.org.in/Scripts/AboutUsDisplay.aspx?pg=PrimaryDealer.htm

^{**} Stand alone PDs are Non Banking Financial Companies (NBFCs) that exclusively take up PD business.

Annex 3

Sample of Auction Calendar

प्रेस प्रकाशनी PRESS RELEASE



भारतीय रिज़र्व बैंक

RESERVE BANK OF INDIA

अंबसाइट : www.rbi.org.in/hindi Website : www.rbi.org.in इ-मेल email: helpdoc@rbi.org.in

il: helpdoc@rbi.org.in

March 29, 2019

DEPARTMENT OF COMMUNICATION, Central Office, S.B.S.Marg, Mumbai-400001

संचार विभाग, केंद्रीय कार्यालय, एस.बी.एस.मार्ग, मुंबई-400001

DEPARTMENT OF COMMUNICATION, Central Office, S.B.S.Marg, Mumbai-400001 फीस/Phone: 022 2261 0835 फीसस/Fax: 91 22 22660358

Issuance Calendar for Marketable Dated Securities for April 2019-September 2019

To enable institutional and retail investors plan their investments efficiently and provide transparency and stability to the Government securities market, an indicative calendar for issuance of Government dated securities for the first half of the fiscal year 2019-20 (April 01, 2019 to September 30, 2019) has been prepared in consultation with the Government of India. The issuance calendar is as under:

	Calendar for Issuance of Government of India Dated Securities			
	(April 01, 2019 to September 30, 2019)			
S. No.	Week of Auction	Amount (₹ Crore)	Security-wise allocation	
			i) 1-4 Years for ₹ 3000 crore	
		17,000	ii) 5-9 Years for ₹ 3000 crore	
1	April 01-05, 2019		iii) 10-14 Years for ₹ 5000 crore	
	2019		iv) 15-24 Years for ₹ 2000 crore	
			v) 25 Years & Above for ₹ 4000 crore	
	2 April 08-12,		i) 5-9 Years for ₹ 5000 crore	
_ ا			ii) 10-14 Years for ₹ 6000 crore	
2 2019	17,000	iii) 15-24 Years for ₹ 2000 crore		
			iv) 25 Years & Above for ₹ 4000 crore	
		17,000	i) 1-4 Years for ₹ 3000 crore	
			ii) 5-9 Years for ₹ 3000 crore	
3	April 15-19, 2019		iii) 10-14 Years for ₹ 5000 crore	
	2017		iv) 15-24 Years for ₹ 2000 crore	
			v) 25 Years & Above for ₹ 4000 crore	
4 April 22-26, 2019		17,000	i) 5-9 Years for ₹ 5000 crore	
			ii) 10-14 Years for ₹ 6000 crore	
			iii) 15-24 Years for ₹ 2000 crore	
			iv) 25 Years & Above for ₹ 4000 crore	

Annex 4

Sample of Auction Notification

NA NAMED INCOMERCED



भारतीय रिज़र्व बैंक RESERVE BANK OF INDIA

संचार विकाय, वेदीय कार्यालय, एस.बी.एस.मार्ग, मुंबई-१००००६

spartment of Communication, Central Office, S.R.S.Marg, Municipi-400001 979/Phone: 022-22660502 arreger : www.rbl.org.in/hindi Website : www.rbl.org.in इसेल email: helpdooffirbl.org.in

July 29, 2019

Government of India announces the sale of four dated securities for ₹17,000 crore

Government of India (GoI) has announced the sale (re-issue) of four dated securities as per the following details:

Sr No	Security	Notified Amount (in ₹ crore)	Auction Date	Settlement date
1	7.32% GS 2024	5,000		
2	7.26% GS 2029	6,000	August 02, 2019	August 05, 2019
3	7.69% GS 2043	2,000	(Friday)	(Monday)
4	7.72% GS 2049	4,000		
	Total	17,000		

Subject to the limit of ₹17000 Cr, being total notified amount, GoI will have the option to retain additional subscription up to ₹1000 Cr each against any one or more of the above security. The auction will be price based using multiple price method. Up to 5% of the notified amount of the sale of the stocks will be allotted to eligible individuals and Institutions as per the Scheme for Non-Competitive Bidding Facility in the Auction of Government Securities.

Both competitive and non-competitive bids for the auction should be submitted in electronic format on the Reserve Bank of India Core Banking Solution (E-Kuber) system on August 02, 2019. The non-competitive bids should be submitted between 11.30 a.m. and 12.00 noon and the competitive bids should be submitted between 11.30 a.m. and 12.30 pm. The result of the auctions will be announced on August 02, 2019.

Only in the event of system failure, physical bids would be accepted. Such physical bids should be submitted to the Public Debt Office (email; Phone no: 022-22632527, 022-22701299) in the prescribed form obtainable from RBI website (https://www.rbi.org.in/Scripts/BS_ViewForms.aspx) before the auction timing ends. In case of technical difficulties, Core Banking Operations Team should be contacted (email; Phone no: 022-27595414, 022-27595668). For other auction related difficulties, IDMD auction team can be contacted (email; Phone no: 022-22702431, 022-22705125).

2

The Stocks will qualify for Repurchase transactions (Repo) in accordance with the Repurchase transactions (Repo) Directions, 2018 as amended from time to time.

The underwriting of the Government Securities under auctions by the 'Primary Dealers' will be as per the "Revised Scheme of Underwriting Commitment and Liquidity Support" announced by the Reserve Bank vide circular RBI/2007-08/186 dated November 14, 2007. Bids for underwriting of the Additional Competitive Underwriting (ACU) portion can be submitted by 'Primary Dealers' from 9.00 AM up to 9.45 AM on August 02, 2019 (Friday) on the Reserve Bank of India Core Banking Solution (E-Kuber) system.

The Stocks will be eligible for "When Issued" trading for a period commencing from July 30, 2019 – August 02, 2019 in accordance with the guidelines on 'When Issued transactions in Central Government Securities' issued by the Reserve Bank of India vide circular No. RBI/2018-19/25 dated July 24, 2018 as amended from time to time.

Press Release - 2019-2020/271

Ajit Prasad Director (Communications)

Annex 5

Specimen of Deal Slip

XYZ Urban Co-operative Bank Ltd		
Address		
Phone:		
E-mail:		
Deal slip No.:		
Deal Confirmation		
We agree to BUY / SELL:		
1. OUTRIGHT / REPO		
2. Transaction id	:	
3. Transaction date	:	
4. Value date:		
5. Reversal date (in case of repo)	:	
6. Time of Transaction:		
7. Transaction mode	: Telephone / NDS-OM / Broker	
8. Nomenclature of security	:	
9. Last coupon date	:	
10. Principal amount	:	
11. Accrued Interest	:	
12. Agreed price (per ₹100)	:	
13. Total amount	:	
14. Name of Broker, if any	:	
15. It is agreed to DEBIT / CREDIT ou	r Current account with	Bank and
CREDIT / DEBIT out SGL / Gilt Accou	int / Demat account with	_Bank on value
date.		
Signed/-	Signed/-	
Authorised Signatory	Authorised Signatory	

Annex 6

Important Excel functions for bond related calculations

Function	Syntax
1. Present Value	PV(rate,nper,pmt,fv,type)

This function is used to find the present value of a series of future payments given the discount rate. This forms the basis for pricing a bond

Rate is the interest rate per period.

Nper is the total number of payment periods in an annuity.

Pmt is the payment made each period and cannot change over the life of the annuity.

Fv is the future value, or a cash balance you want to attain after the last payment is made. If fv is omitted, it is assumed to be 0 (the future value of a loan, for example, is 0).

Type is the number 0 or 1 and indicates when payments are due.

Set type equal to If payments are due

0 or omitted At the end of the period

1 At the beginning of the period

Example: To calculate the present value of ₹100 after every year for three years at an interest rate of 9%, the values would be:

Rate -9% or 0.09; Nper -3 (3 years); Pmt -100; Fv -0 as there is no balance left at the end of three years; Type -0 (at the end of the period)

The answer would be 253.13

2. Future Value FV(rate,nper,pmt,pv,type)

This function is used to calculate the future value of a series of investments made, given the interest rate.

Rate is the interest rate per period.

Nper is the total number of payment periods in an annuity.

Pmt is the payment made each period; it cannot change over the life of the annuity. Typically, pmt contains principal and interest but no other fees or taxes. If pmt is omitted, you must include the pv argument.

Pv is the present value, or the lump-sum amount that a series of future payments is worth right now. If pv is omitted, it is assumed to be 0 (zero), and you must include the pmt argument.

Type is the number 0 or 1 and indicates when payments are due. If type is omitted, it is assumed to be 0

Example: To calculate the future value of ₹100 paid every year for three years at an interest rate of 9%, the values would be;

Rate -9% or 0.09; Nper -3 (3 years); Pmt -100; Pv -0 as there is no lumpsum payment at the beginning; Type -1 (at the beginning of the period)The answer would be **357.31**

3. Coupon days COUPDAYBS(settlement,maturity,frequency,basis)

This function is used to workout the number of days from the beginning to the end of the coupon period that contains the settlement date.

Settlement is the security's settlement date. The security settlement date is the date after the issue date when the security is traded to the buyer.

Maturity is the security's maturity date. The maturity date is the date when the security expires.

Frequency is the number of coupon payments per year. For annual payments, frequency = 1; for semiannual, frequency = 2; for quarterly, frequency = 4.

Basis is the type of day count basis to use. Appropriate code for the day count convention has to be provided as shown below;

Basis Day count basis Basis Day count basis

0 or omitted US (NASD) 30/360 3 Actual/365

1 Actual/actual 4 European 30/360

2 Actual/360

Example: In the case of security maturing on February 2, 2019, and settlement date May 27, 2009, the values in the formula would be;

Maturity -2/2/2019; settlement -27/5/2009; frequency -2 (half yearly coupon) and basis -4 (day count convention 30/360)

The result would be **180** (number of coupon days in the coupon period)

4. Yearfrac YEARFRAC(start_date,end_date,basis) (to find residual maturity)

This function is used to find the residual maturity of a security in years.

Start date is a date that represents the start date.

End date is a date that represents the end date (maturity date).

Basis is the type of day count basis to use (0=US system 30/360, 2=Actual/actual, 3=Actual/365, 4=European style 30/360((thus 0 or 4 throws same value).

Example: For a security maturing on February 6, 2019, the residual maturity in number of years as on May 27, 2009 can be calculated as;

Start date - May 27, 2009; End date - Feb 2, 2019, basis - 4

The result would be 9.68 years

5. PRICE PRICE(settlement,maturity,rate,yld,redemption,frequency,basis)

This function is used to find the price of security that pays periodic interest.

Settlement is the security's settlement date. The security settlement date is the date on which the security and funds are exchanged.

Maturity is the security's maturity date. The maturity date is the date when the security expires.

Rate is the security's annual coupon rate.

Yld is the security's annual yield.

Redemption is the security's redemption value per ₹100 face value.

Frequency is the number of coupon payments per year. For annual payments, frequency = 1; for semiannual, frequency = 2; for quarterly, frequency = 4.

Basis is the type of day count basis to use.

Example: 6.05%2019 security maturing on February 2, 2019. It is yielding 6.68% in secondary market on June 1, 2009. Settlement date is June 2, 2009. Values in the price formula would be;

Settlement -2/6/2009; maturity -2/2/2019; rate -6.05%; Yield -6.68%; Redemption -100 (face value); frequency -2 (half yearly coupon); basis -4. The result would be **95.55**

6. YIELD YIELD(settlement,maturity,rate,pr,redemption,frequency,basis)

This function is used to find the Yield to Maturity of a security given the price of the security.

Settlement is the security's settlement date. The security settlement date is the date on which the security and funds are exchanged. Maturity is the security's maturity date. The maturity date is the date when the security expires.

Rate is the security's annual coupon rate.

Pr is the security's price per ₹100 face value.

Redemption is the security's redemption value per ₹100 face value.

Frequency is the number of coupon payments per year. For annual payments, frequency = 1; for semiannual, frequency = 2; for quarterly, frequency = 4.

Basis is the type of day count basis to use.

Taking the same example as above, and price at 95.55, the result for the yield would be **6.68%.**

7. DURATION DURATION(settlement,maturity,coupon,yld,frequency,basis)

This function is used to find the Duration of a security in number of years.

Settlement is the security's settlement date. The security settlement date is the date on which the security and funds are exchanged. Maturity is the security's maturity date. The maturity date is the date when the security expires.

Coupon is the security's annual coupon rate.

Yld is the security's annual yield.

Frequency is the number of coupon payments per year. For annual payments, frequency = 1; for semiannual, frequency = 2; for quarterly, frequency = 4.

Basis is the type of day count basis to use.

Example: 6.05%2019 security maturing on February 2, 2019. It is yielding 6.68% in secondary market on June 1, 2009. Settlement date is June 2, 2009. Values in the Duration formula would be;

Settlement -2/6/2009; maturity -2/2/2019; Coupon -6.05%; Yield -6.68%; frequency -2 (half yearly coupon); basis -4.

The result will be 7.25 years.

8. Modified Duration MDURATION(settlement,maturity,coupon,yld,frequency,basis) This function is used to calculate the Modified Duration of a security.

Settlement is the security's settlement date. The security settlement date is the date on which the security and funds are exchanged. Maturity is the security's maturity date. The maturity date is the date when the security expires.

Coupon is the security's annual coupon rate.

Yld is the security's annual yield.

Frequency is the number of coupon payments per year. For annual payments, frequency = 1; for semiannual, frequency = 2; for quarterly, frequency = 4.

Basis is the type of day count basis to use.

Taking the same example given above for Duration and feeding the values in the excel function, the formula result will be 7.01

Glossary of Important Terms and Commonly Used Market Terminology

Accrued Interest

The accrued interest on a bond is the amount of interest accumulated on a bond since the last coupon payment. The interest has been earned, but because coupons are paid only on coupon dates, the investor has not gained the money yet. In India day count convention for G-Secs is 30/360.

Auction - Multiple price and Uniform Price

In a Multiple Price auction, the successful bidders are required to pay for the allotted quantity of securities at the respective price / yield at which they have bid. On the other hand, in a Uniform Price auction, all the successful bidders are required to pay for the allotted quantity of securities at the same rate, i.e., at the auction cut-off rate, irrespective of the rate quoted by them.

Bid Price/ Yield

The price/yield being offered by a potential buyer for a security.

Big Figure

When the price is quoted as ₹102.35, the portion other than decimals (102) is called the big figure.

Competitive Bid

Competitive bid refers to the bid for the stock at the price stated by a bidder in an auction.

Coupon

The rate of interest paid on a debt security as calculated on the basis of the security's face value.

Coupon Frequency

Coupon payments are made at regular intervals throughout the life of a debt security and may be quarterly, semi-annual (twice a year) or annual payments.

Discount

When the price of a security is below the par value, it is said to be trading at a discount. The value of the discount is the difference between the FV and the Price. For example, if a security is trading at ₹ 99, the discount is ₹ 1.

Duration (Macaulay Duration)

Duration of a bond is the number of years taken to recover the initial investment of a bond. It is calculated as the weighted average number of years to receive the cash flow wherein the present value of respective cash flows are multiplied with the time to that respective cash flows. The total of such values is divided by the price of the security to arrive at the duration. Refer to Box IV under question 27.

Face Value

Face value is the amount that is to be paid to an investor at the maturity date of the security. Debt securities can be issued at varying face values, however in India they typically have a face value of ₹100. The face value is also known as the repayment amount. This amount is also referred as redemption value, principal value (or simply principal), maturity value or par value.

Floating-Rate Bond

Bonds whose coupon rate is re-set at predefined intervals and is based on a pre-specified market based interest rate.

Gilt/ G-Secs

G-Secs are also known as gilts or gilt edged securities. "G-Sec" means a security created and issued by the Government for the purpose of raising a public loan or for any other purpose as may be notified by the Government in the Official Gazette and having one of the forms mentioned in the G-Secs Act. 2006.

Market Lot

Market lot refers to the standard value of the trades that happen in the market. The standard market lot size in the G-Secs market is ₹ 5 crore in face value terms.

Maturity Date

The date when the principal (face value) is paid back. The final coupon and the face value of a debt security is repaid to the investor on the maturity date. The time to maturity can vary from short term (1 year) to long term (30 years).

Non-Competitive Bid

NCB means the bidder would be able to participate in the auctions of dated G-Secs without having to quote the yield or price in the bid. The allotment to the non-competitive segment will be at the weighted average rate that will emerge in the auction on the basis of competitive bidding. It is an allocating facility wherein a part of total securities are allocated to bidders at a weighted average price of successful competitive bid. (Please also see paragraph no.4.3 under question no.4).

Odd Lot

Transactions of any value other than the standard market lot size of \mathfrak{T} 5 crore are referred to as odd lot. Generally, the value is less than the \mathfrak{T} 5 crore with a minimum of \mathfrak{T} 10,000/-. Odd lot transactions are generally done by the retail and small participants in the market.

Par value

Par value is nothing but the face value of the security which is ₹ 100 for G-Secs. When the price of a security is equal to face value, the security is said to be trading at par.

Premium

When the price of a security is above the par value, the security is said to be trading at premium. The value of the premium is the difference between the price and the face value. For example, if a security is trading at ₹102, the premium is ₹ 2.

Price

The price quoted is for per ₹ 100 of face value. The price of any financial instrument is equal to the present value of all the future cash flows. The price one pays for a debt security is based on a number of factors. Newly-issued debt securities usually sell at, or close to, their face value. In the secondary market, where already-issued debt securities are bought and sold between investors, the price one pays for a bond is based on a host of variables, including market interest rates, accrued interest, supply and demand, credit quality, maturity date, state of issuance, market events and the size of the transaction.

Primary Dealers

In order to accomplish the objective of meeting the Government borrowing needs as cheaply and efficiently as possible, a group of highly qualified financial firms/ banks are appointed to play the role of specialist intermediaries in the G-Sec market between the issuer on the one hand and the market on the other. Such entities are generally called Primary dealers or market makers. In return of a set of obligations, such as making continuous bids and offer price in the marketable G-Secs or submitting reasonable bids in the auctions, these firms receive a set of privileges in the primary/ secondary market.

Real Time Gross Settlement (RTGS) system

RTGS system is a funds transfer mechanism for transfer of money from one bank to another on a "real time" and on "gross" basis. This is the fastest possible money transfer system through the banking channel. Settlement in "real time" means payment transaction is not subjected to any waiting period. The transactions are settled as soon as they are processed. "Gross settlement" means the transaction is settled on one to one basis without bunching with any other transaction. Considering that money transfer takes place in the books of the Reserve Bank of India, the payment is taken as final and irrevocable.

Repo Rate

Repo rate is the return earned on a repo transaction expressed as an annual interest rate.

Repo/Reverse Repo

Repo means an instrument for borrowing funds by selling securities of the Central Government or a State Government or of such securities of a local authority as may be specified in this behalf by the Central Government or foreign securities, with an agreement to repurchase the said securities on a mutually agreed future date at an agreed price which includes interest for the fund borrowed.

Reverse Repo means an instrument for lending funds by purchasing securities of the Central Government or a State Government or of such securities of a local authority as may be specified in this behalf by the Central Government or foreign securities, with an agreement to resell the said securities on a mutually agreed future date at an agreed price which includes interest for the fund lent.

Residual Maturity

The remaining period until maturity date of a security is its residual maturity. For example, a security issued for an original term to maturity of 10 years, after 2 years, will have a residual maturity of 8 years.

Secondary Market

The market in which outstanding securities are traded. This market is different from the primary or initial market when securities are sold for the first time. Secondary market refers to the buying and selling that goes on after the initial public sale of the security.

Tap Sale

Under Tap sale, a certain amount of securities is created and made available for sale, generally with a minimum price, and is sold to the market as bids are made. These securities may be sold over a period of day or even weeks; and authorities may retain the flexibility to increase the (minimum) price if demand proves to be strong or to cut it if demand weakens. Tap and continuous sale are very similar, except that with Tap sale the debt manager tends to take a more pro-active role in determining the availability and indicative price for tap sales. Continuous sale are essentially at the initiative of the market.

Treasury Bills

Debt obligations of the Government that have maturities of one year or less are normally called Treasury Bills or T-Bills. Treasury Bills are short-term obligations of the Treasury/ Government. They are instruments issued at a discount to the face value and form an integral part of the money market.

Underwriting

The arrangement by which investment bankers undertake to acquire any unsubscribed portion of a primary issuance of a security.

Weighted Average Price/ Yield

It is the weighted average mean of the price/ yield where weight being the amount used at that price/ yield. The allotment to the non-competitive segment will be at the weighted average price/yield that will emerge in the auction on the basis of competitive bidding.

Yield

The annual percentage rate of return earned on a security. Yield is a function of a security's purchase price and coupon interest rate. Yield fluctuates according to numerous factors including global markets and the economy.

Yield to Maturity (YTM)

Yield to maturity is the total return one would expect to receive if the security is being held until maturity. Yield to maturity is essentially the discount rate at which the present value of future payments (investment income and return of principal) equals the price of the security.

Yield Curve

The graphical relationship between yield and maturity among bonds of different maturities and the same credit quality. This curve shows the term structure of interest rates. It also enables investors to compare debt securities with different maturities and coupons.